

Workbook. 2020-2021

GENERAL INFORMATION

Our production started off and continues to be of an artisanal nature. Our lamps are not produced in large series, from moulds or sophisticated plants but they are hand-crafted by our artisans. Slight flaws are thus not to be considered defects, but rather the typical characteristics of manual work.

Catellani & Smith declares under its own responsibility that its products meet the essential requirements of EC directives and comply with EN 60598 for luminaires and related components. Catellani & Smith lamps are built with a voltage of 220/240V.

The pricelist specifies which luminaires are compatible with a voltage of 110V (with standard EC components and not with UL certified components) and which ones can be compatible upon request, by making some styling and technical modifications (price estimate to be provided).

Production is tested 100%: each product undergoes a thorough quality control that guarantees it is intact and fully functional. The guarantee covers the item for 2 years from the date of purchase, including the right to a replacement or to the repair of the product or parts thereof affected by manufacturing defects detected at the time of purchase or that arise over the next two years. The guarantee does not cover any damage to luminaires caused by connection to incompatible dimmers or control and dimming systems. Compatibility of our products with dimmers or home automation systems must be checked prior to purchase and it is the responsibility of the customer or person acting for him/her.

The guarantee does not include any refunds for the intervention of qualified staff (electrician, etc.) or costs for the installation/disassembly or costs related to equipment (such as scaffolding access platforms, scaffolding, etc.) required to access the luminaires and perform maintenance and control operations on them.

It is advisable always to test the luminaires on the ground before final installation if they are to be fitted under special circumstances or connected to control and dimming systems.

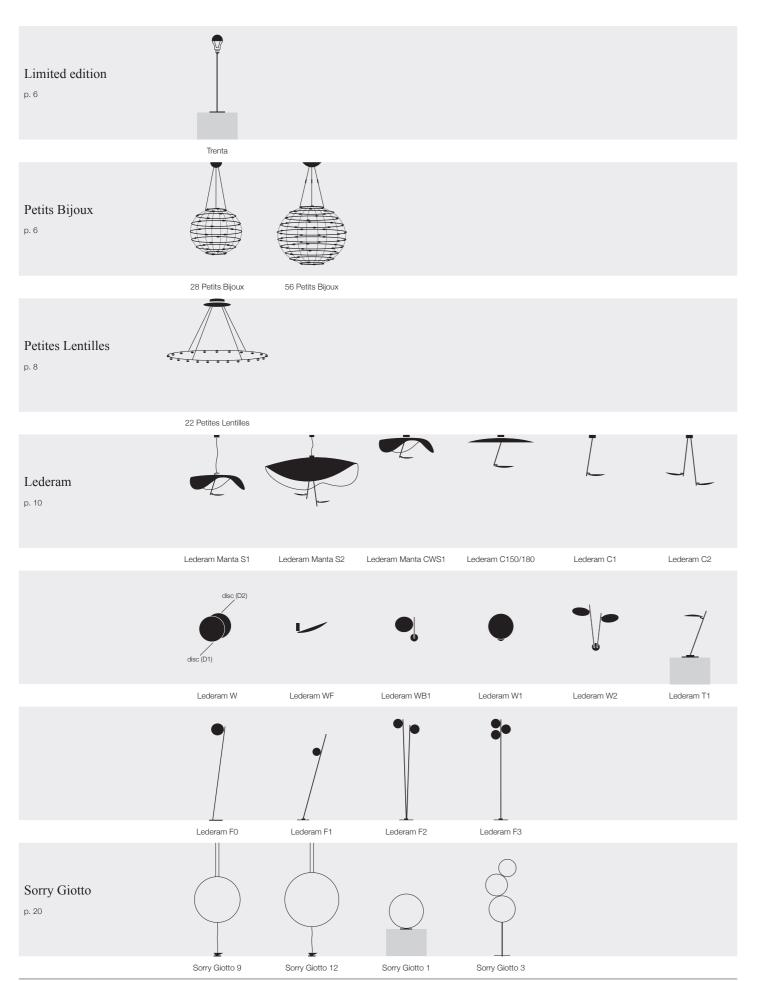
In compliance with the regulations in force, the manufacturer reserves the right to make any styling or technical changes without prior notice.

Such changes also include the type and wattage of light bulbs and electronic parts. These changes are due to market availability issues since it is continuously growing and evolving, and it tends to eliminate certain products in favour of others, discontinuing their production without notice (which is increasingly often the case with LED bulbs).

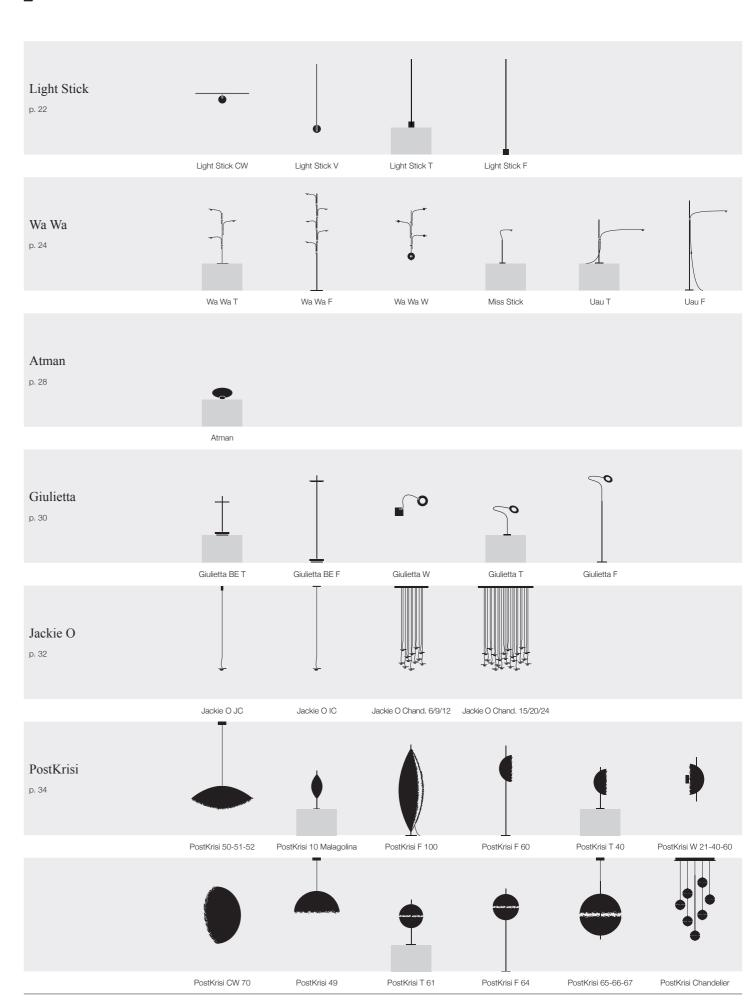
The Catellani & Smith Workbook is designed to help and protect the customer in his/her choice of products. We therefore recommend that you read each section thoroughly, given the complexity of the electronic parts, and that you check the compatibility between the various components (such as dimmers, light sources, etc.) and contact qualified staff for the choice and installation of products.




Limited edition / Petits Bijoux / Petites Lentilles / Lederam / Sorry Giotto / Light Stick / Wa Wa / Atman / Giulietta / Jackie O / PostKrisi / Fil de Fer / Lucenera / Stchu-Moon / Macchina della Luce / Luci d'Oro / Turciù / Oggetti Senza Tempo / Medousê / More / Sypha / Fil de Fer Outdoor / Other Smiths



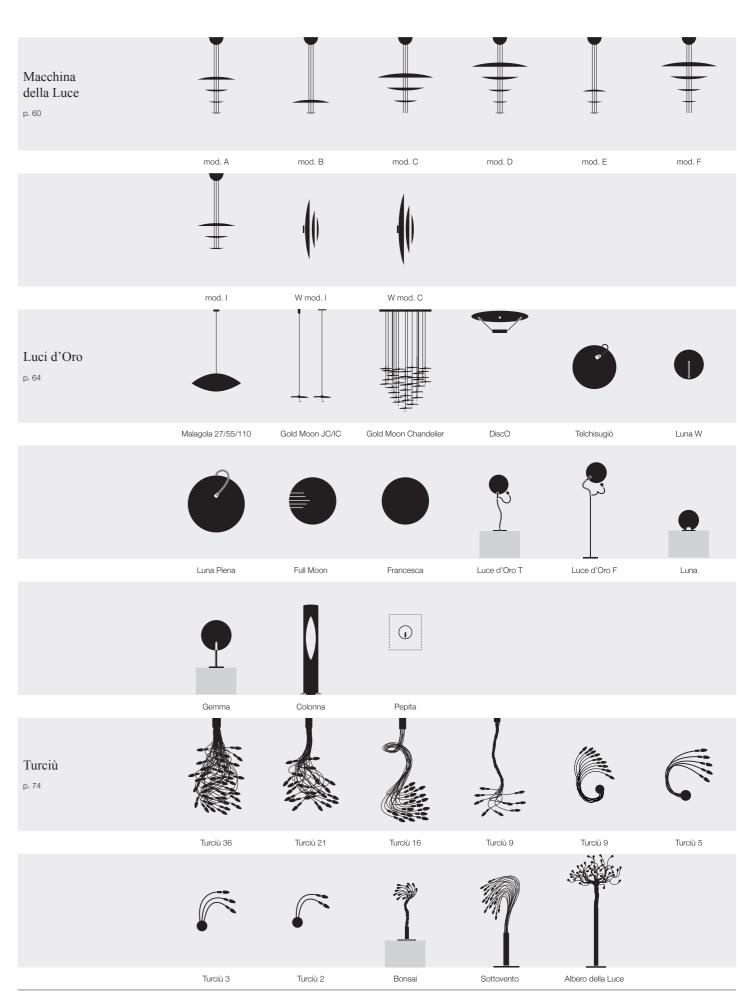




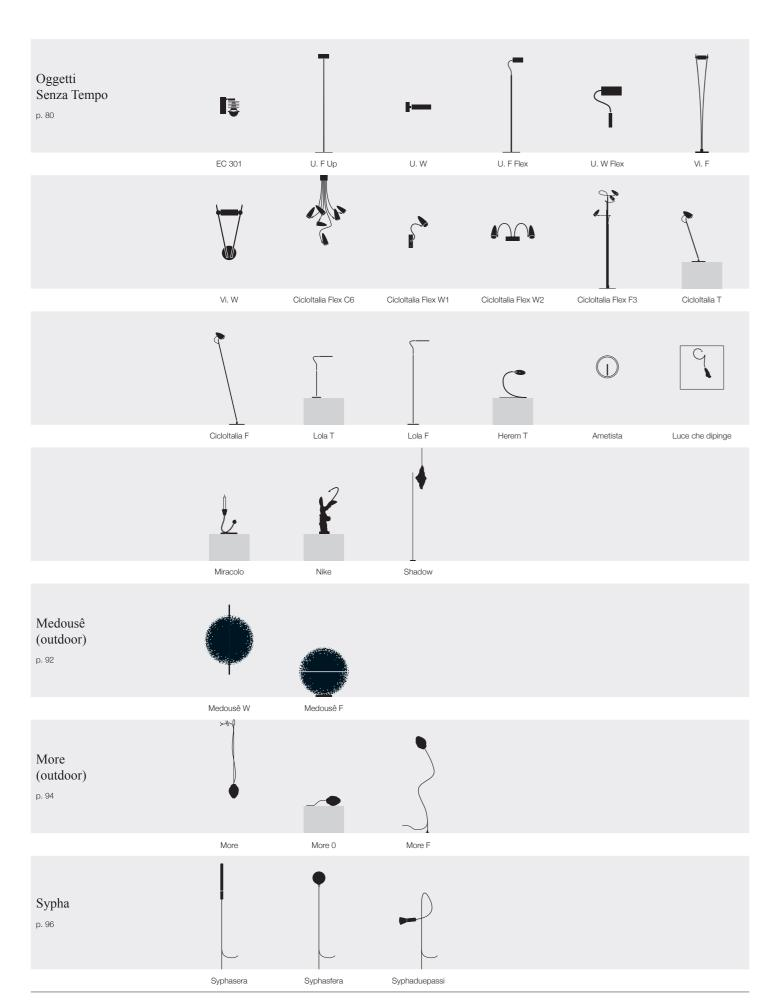














Fil de Fer p. 98 Fil de Fer Fil de Fer Fil de Fer F Uomo della Luce XXL

041	Smithe
ITHET	

p. 100



Alchemie T

Technical information

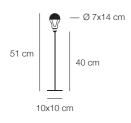
Mains voltage LED	p. 104	Outdoor: Quick connectors system	p. 113
Lederam: colour combinations and details	p. 106	Outdoor accessories	p. 114
Chandelier	p. 108	Medousê installation suggestions	p. 115
Macchina della Luce LED boards	p. 110	Installation suggestions for Sypha/More	p. 116
Stchu-Moon LED boards	p. 111	PSU (Power Supply Unit) Kits	p. 118
Outdoor: Gel box system	p. 112	Dimming wiring diagrams	p. 119

Limited edition

[Finishes] // Brass (an alloy of copper and zinc) is a very elegant finish, yellow-gold in colour, with an excellent corrosion resistance. It may oxidise, therefore regular cleaning helps preserving its original appearance and slow down the ageing process, which might be anyway accelerated by the weather, frequent handling or conditions of high humidity.

[Note] // The lumen value refers to the rated lumen output of the light source; for the lamp's output please refer to our bim files (see website).

p. 13



Trenta / battery table lamp	battery	source	type	watt	lumen	K	CRI	en. class	battery charger	dimming	
TRENTA / glass bulb / brass-coated cover / burnished iron pedestal	Li-iON 3,7V 1180 mA/h	constant voltage	LED	1x1W	100	2700	80	A+	input 110/240V output 5V@1,2 A (EU plug only)	NO on/off switch included	

Petits Bijoux

[Finishes] // Satin brass (an alloy of copper and zinc) is a very elegant finish, yellow-gold in colour, with an excellent corrosion resistance. We use it untreated, therefore it may oxidise with time. Regular cleaning helps preserving its original appearance and slow down the ageing process, which might be anyway accelerated by the weather, frequent handling or conditions of high humidity. [Note] // The lumen value refers to the rated lumen output of the light source; for the lamp's output please refer to our bim files (see website). / (*) Our LEDs can be dimmed by using compatible dimmers tested specifically to dim very low loads. We suggest checking the minimum load of the dimmer before installationtt.





28 Petits Bijoux / pendant lamp	voltage	source	type	watt	lumen	K	CRI	en. class	driver/transformer	dimming
PB28 / satin brass rings / white base / transparent covers with brass clips	110V* or 240V	constant voltage 24V LED	interch. LED board	28x1W 28W	4004	2700	>80	A++	constant voltage driver	YES IGBT/Triac*

*110V version available with white base Ø 21x10,5 cm

weight 6 kg







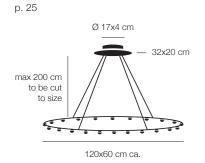
56 Petits Bijoux / pendant lamp	voltage	source	type	watt	lumen	K	CRI	en. class	driver/transformer	dimming
PB56 / satin brass rings / white base / transparent covers with brass clips	110V or 240V	constant voltage 24V LED	interch. LED board	56x1W 56W	8008	2700	>80	A++	constant voltage driver	YES IGBT/Triac*

weight 13 kg

Petites Lentilles

[Finishes] // Satin brass (an alloy of copper and zinc) is a very elegant finish, yellow-gold in colour, with an excellent corrosion resistance. We use it untreated, therefore it may oxidise with time. Regular cleaning helps preserving its original appearance and slow down the ageing process, which might be anyway accelerated by the weather, frequent handling or conditions of high humidity.

[Note] // The **lumen** value refers to the rated lumen output of the light source; for the lamp's output please refer to our bim files (see website). / (*) The remote control provided allows to switch on and dim independently the LED strip on the base and the LEDs on the oval. The system (we use Casambi) can be programmed and controlled also via app.



22 Petites Lentilles / pendant lamp	voltage	source	type	watt	lumen	K	CRI	en. class	driver/transformer	dimming
PL22 / satin brass oval / white base / transparent lens with brass holder	240V	constant voltage	interch. LED board	22x1W 22W	3146	2700	>80	A	constant voltage driver	wireless indipendent
	(110V av. on request)	24V LED	low voltage LED strip (directed upwards)	4W	150	2700	>80	A++	constant voltage driver	(remote control incl.)*

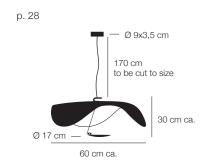
weight 3,6 kg

>



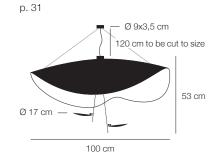
Lederam

[Note] // The lumen value refers to the rated lumen output of the light source; for the lamp's output please refer to our bim files (see website). / (*) Mains voltage LED modules and COB LED are dimmable using IGBT (trailing edge) dimmers designed specifically for LED sources. Their dimming is extremely delicate: incompatible dimmers may cause irreparable damage to the LED. Some dimmers on the market have a NO button (Normally Open) or are specific connector socket-mounted or recessed. They are generally inserted into junction boxes; their limited thickness facilitates the installer's task and makes the dimmer fit for installation even in shallow boxes. Dimmers with an integrated radio dimmer for both manual (NO button) and wireless control are also available. It is important to note that during adjustment the dimming appears less precise, with some flickering. Furthermore some types of dimmer, even if they have been recommended by the manufacturers themselves, have visible flickering (almost essentially down to a minimum) depending on the mains and on the type of interference present. The problem can be solved by increasing the minimum value setting of the potentiometer on the dimmer. Low voltage DALI or 1...10V versions available on request.



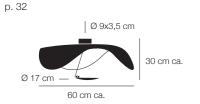
Lederam Manta S1 / pendant lamp	voltage	source	type	watt	lumen	K	CRI	en. class	driver/transformer	dimming
LS13 / shade black/gold / black rod / gold disc / black base										
LS14 / shade black/copper / black rod / copper disc / black base										
LS15 / shade white/white / gold rod / white disc / white base	110V or 240V	mains voltage LED	LED module	1x17W	1700	2700	> 80	Δ.		YES*
LS16 / shade white/gold / satin rod / white disc / white base	110V OF 240V	mains voitage LED	LED Module		1700			A+	-	150
LS18 / shade white/white / satin rod / white disc / white base										
LS110 / shade white/white / white rod / white disc / white base										

weight 2 kg



Lederam Manta S2 / pendant lamp	voltage	source	type	watt	lumen	K	CRI	en. class	driver/transformer	dimming
LS23 / shade black/gold / black rods / gold discs / black bases										
LS24 / shade black/copper / black rods / copper discs / black bases										
LS25 / shade white/white / gold rods / white discs / white bases	110V or 240V	mains voltage LED	LED module	2x17W 34W	3400	2700	> 80	A+	=	YES*
LS26 / shade white/gold / satin rods / white discs / white bases										
LS28 / shade white/white / satin rods / white discs / white bases										

weight 5,5 kg



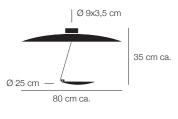
Lederam Manta CWS1 / ceiling or wall lamp	voltage	source	type	watt	lumen	К	CRI	en. class	driver/transformer	dimming
LCWS13 / shade black/gold / black rod / gold disc / black base										
LCWS14 / shade black/copper / black rod / copper disc / black base										
LCWS15 / shade white/white / gold rod / white disc / white base	110V or 240V	mains voltage LED	LED module	1x17W	1700	2700	> 80	A+		YES*
LCWS16 / shade white/gold / satin rod / white disc / white base	1100 01 2400	mains voitage LLD	LLD Module	12177	1700	2700	> 00	AT	_	TEG
LCWS18 / shade white/white / satin rod / white disc / white base										
LCWS110 / shade white/white / white rod / white disc / white base										





Lederam C150 / ceiling lamp	voltage	source	type	watt	lumen	К	CRI	en. class	driver/transformer	dimming
LC1503 / shade black/gold / black rod / gold disc / black base										
LC1504 / shade black/copper / black rod / copper disc / black base										
LC1505 / shade white/white / gold rod / white disc / white base	110V or 240V	mains voltage LED	LED module	1x17W	1700	2700	> 80	A+		YES*
LC1506 / shade white/gold / satin rod / white disc / white base	110V 01 240V	mains voltage LED	LED Module	IXI7VV	1700	2700	> 80	A+	-	TES
LC1508 / shade white/white / satin rod / white disc / white base										
LC15010 / shade white/white / white rod / white disc / white base										

p. 33



Lederam C180 / ceiling lamp	voltage	source	type	watt	lumen	K	CRI	en. class	driver/transformer	dimming
LC1803 / shade black/gold / black rod / gold disc / black base										
LC1804 / shade black/copper / black rod / copper disc / black base										
LC1805 / shade white/white / gold rod / white disc / white base	110V or 240V	and a subtract LED	COB LED	1x30W	2190	2700	90	Δ.	-	YES*
LC1806 / shade white/gold / satin rod / white disc / white base	110V or 240V	mains voltage LED						A+		TES
LC1808 / shade white/white / satin rod / white disc / white base										
LC18010 / shade white/white / white rod / white disc / white base										

p. 36



Lederam C1 / ceiling lamp	voltage	source	type	watt	lumen	K	CRI	en. class	driver/transformer	dimming
LC12 / black disc / satin rod / black base										
LC13 / gold disc / black rod / black base										
LC14 / copper disc / black rod / black base	110V or 240V	mains voltage LED	LED module	1x17W	1700	2700	> 80	A+	-	YES*
LC15 / white disc / gold rod / white base										
LC16 / white disc / satin rod / white base										



Lederam C2 / ceiling lamp	voltage	source	type	watt	lumen	К	CRI	en. class	driver/transformer	dimming
LC22 / black discs / satin rods / black base										
LC23 / gold discs / black rods / black base										
LC24 / copper discs / black rods / black base	110V or 240V	mains voltage LED	LED module	2x17W 34W	3400	2700	> 80	A+	-	YES*
LC25 / white discs / gold rods / white base										
LC26 / white discs / satin rods / white base										





Lederam W 17 / wall lamp	voltage	source	type	watt	lumen	K	CRI	en. class	driver/transformer	dimming
LW171 / disc D1 black/copper - disc D2 copper/black / black base										
LW172 / disc D1 black/gold - disc D2 gold/black / black base										
LW173 / disc D1 gold/gold - disc D2 gold/white / white base	110V or 240V	mains voltage LED	LED module	1x17W	1700	2700	> 80	A+		YES*
LW174 / disc D1 copper/copper - disc D2 copper/white / white base	1100 01 2400	mains voitage LLD	LLD Module	IXITYV	1700	2700	7 80	AT		ILO
LW175 / disc D1 white/gold - disc D2 gold/white / white base										
LW176 / disc D1 white/copper - disc D2 copper/white / white base										

p. 39

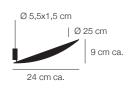


Lederam W 25 / wall lamp	voltage	source	type	watt	lumen	К	CRI	en. class	driver/transformer	dimming
LW251 / disc D1 black/copper - disc D2 copper/black / black base										
LW252 / disc D1 black/gold - disc D2 gold/black / black base										
LW253 / disc D1 gold/gold - disc D2 gold/white / white base	110V or 240V	mains voltage LED	LED module	1x17W	1700	2700	> 80	A+		YES*
LW254 / disc D1 copper/copper - disc D2 copper/white / white base	110V Or 240V	mains voltage LED	LED Module	IXI7VV	1700	2700	> 80	A+	-	150
LW255 / disc D1 white/gold - disc D2 gold/white / white base										
LW256 / disc D1 white/copper - disc D2 copper/white / white base										

p. 40

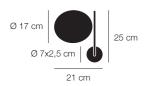


Lederam WF 17 / wall lamp	voltage	source	type	watt	lumen	К	CRI	en. class	driver/transformer	dimming
LWF171 / black disc / black base										
LWF173 / gold/white disc / white base	1101/07/04/01/	mains voltage LED	LED module	1x17W	1700	2700	> 80	Δ.		YES*
LWF174 / copper/white disc / white base	110V or 240V	mains voitage LED	LED Module	IXI/VV	1700	2700	> 80	A+	-	TES
LWF176 / white disc / white base										



Lederam WF 25 / wall lamp	voltage	source	type	watt	lumen	K	CRI	en. class	driver/transformer	dimming
LWF251 / black disc / black base										
LWF253 / gold/white disc / white base	110V or 240V	mains voltage LED	LED module	1x28W	2580	2700	80	۸.		YES*
LWF254 / copper/white disc / white base	1100 01 2400	mains voltage LED	LED Module	182000	2360	2700	80	A+	-	TEO
LWF256 / white disc / white base										





Lederam WB1 / wall lamp	voltage	source	type	watt	lumen	K	CRI	en. class	driver/transformer	dimming
LWB12 / black disc / satin rod / black base										
LWB13 / gold disc / black rod / black base										
LWB14 / copper disc / black rod / black base	110V or 240V	mains voltage LED	LED module	1x17W	1700	2700	> 80	A+	-	YES*
LWB15 / white disc / gold rod / white base										
LWB16 / white disc / satin rod / white base										

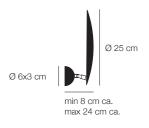
Available on request with disc on the right.

p. 43

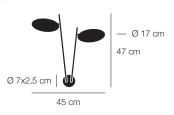


Lederam W1 17 / wall lamp	voltage	source	type	watt	lumen	К	CRI	en. class	driver/transformer	dimming
LW1171 / black disc / black base										
LW1173 / gold/black disc / black base	110V or 240V	mains voltage LED	LED module	1x17W	1700	2700	> 80	A+		YES*
LW1174 / copper/black disc / black base	1100 01 2400	mains voltage LED	LED Module	IAI/W	1700	2700		At	-	ILO
LW1176 / white disc / white base										

p. 43



Lederam W1 25 / wall lamp	voltage	source	type	watt	lumen	K	CRI	en. class	driver/transformer	dimming
LW1251 / disc Ø 25 cm black / black base										
LW1253 / disc Ø 25 cm gold/black / black base	110V or 240V	mains voltage LED	LED module	1x17W	1700	2700	> 80	Δ.		YES*
LW1254 / disc Ø 25 cm copper/black/ black base	1100 01 2400	mains voitage LED	LED Module	IXI7VV	1700	2700	> 60	A+	-	TES
LW1256 / disc Ø 25 cm white / white base										

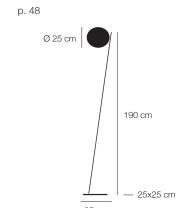


Lederam W2 / wall lamp	voltage	source	type	watt	lumen	K	CRI	en. class	driver/transformer	dimming
LW22 / black discs / satin rods / black base										
LW23 / gold discs / black rods / black base										
LW24 / copper discs / black rods / black base	110V or 240V	mains voltage LED	LED module	2x17W 34W	3400	2700	> 80	A+	-	YES*
LW25 / white discs / gold rods / white base										
LW26 / white discs / satin rods / white base										

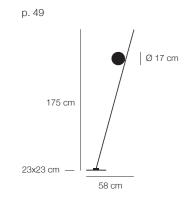




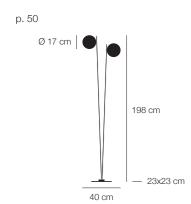
Lederam T1 / table lamp	voltage	source	type	watt	lumen	К	CRI	en. class	driver/transformer	dimmer
LT12 / black disc / satin rod / black base/cable/dimmer										
LT13 / gold disc / black rod / black base/cable/dimmer	0.401/									
LT14 / copper disc / black rod / black base/cable/dimmer	240V (110V available with on/off)	mains voltage LED	LED module	1x17W	1400	2700	80	A+	-	included (memory 0%)
LT15 / white disc / gold rod / white base/cable/dimmer	with Groony									
LT16 / white disc / satin rod / white base/cable/dimmer										



Lederam F0 / standing lamp	voltage	source	type	watt	lumen	K	CRI	en. class	driver/transformer	dimmer
LF012LVO / brass disc / black rod / black base/cable/dimmer										
LF02LVO / black disc / satin rod / black base/cable/dimmer										
LF03LVO / gold disc / black rod / black base/cable/dimmer	110V or 240V	costant current LED 500 mA	COB LED	1x17W	2500	2700	80	A++	plug driver **	included (memory last step)
LF04LVO / copper disc / black rod / black base/cable/dimmer										
LF06LVO / white disc / satin rod / white base/cable/dimmer										

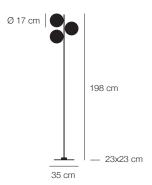


Lederam F1 / standing lamp	voltage	source	type	watt	lumen	К	CRI	en. class	driver/transformer	dimmer
LF12 / black disc / satin rod / black base/cable/dimmer										
LF13 / gold disc / black rod / black base/cable/dimmer										
LF14 / copper disc / black rod / black base/cable/dimmer	110V or 240V	constant current LED 500 mA	COB LED	1x17W	2500	2700	80	A++	plug driver **	included (memory last step)
LF15 / white disc / gold rod / white base/cable/dimmer										
LF16 / white disc / satin rod / white base/cable/dimmer										



Lederam F2 / standing lamp	voltage	source	type	watt	lumen	К	CRI	en. class	driver/transformer	dimmer	
LF22 / black discs / satin rods / black base/cable/dimmer											
LF23 / gold discs / black rods / black base/cable/dimmer	240V	240\/									
LF24 / copper discs / black rods / black base/cable/dimmer	(110V available	mains voltage LED	LED module	2x17W 34W	3400	2700	> 80	A+	-	included (memory last step)	
LF25 / white discs / gold rods / white base/cable/dimmer	with on/off)	with on/off)									
LF26 / white discs / satin rods / white base/cable/dimmer											



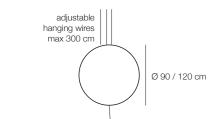


Lederam F3 / standing lamp	voltage	source	type	watt	lumen	K	CRI	en. class	driver/transformer	dimmer
LF32 / black discs / satin rod / black base/cable/dimmer										
LF33 / gold discs / black rod / black base/cable/dimmer	0.40\/									
LF34 / copper discs / black rod / black base/cable/dimmer	240V (110V available with on/off)	mains voltage LED	LED module	3x17W 51W	5100	2700	> 80	A+	=	included (memory last step)
LF35 / white discs / gold rod / white base/cable/dimmer	with or vonj									
LF36 / white discs / satin rod / white base/cable/dimmer										

Sorry Giotto

[Finishes] // Hand painting is chosen for its deliberate textured effect and uniqueness of result. Any irregularities or unevenness in the coating cannot be considered defect, but rather a hallmark of the artisanal crafting process. / Rough iron (untreated metal) is chosen by the designer specifically because of its uniqueness and its natural ageing property. The appearance of any uneven rust patches does not constitute a defect, since it is a typical sign of the ageing process, which might be considerably accelerated in conditions of high humidity or direct exposure to outdoor weathering.

[Note] // The lumen value refers to the rated lumen output of the light source; for the lamp's output please refer to our bim files (see website). / (*) The plug driver 110-240V is supplied with the electrical plug suitable for the market of reference only. Please specify in stage of order if the destination of the product differs from your standard.

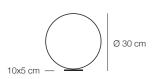


Sorry Giotto 9 / 12 / pendant lamp with floor connection	voltage	source	type	watt	lumen	К	CRI	en. class	driver/transformer	dimmer	
SG9 / ring Ø 90 cm blue / black anvil / blue wires / black dimmer	- 110-240V	constant current	interch. LED	12x1W 12W	1680	2700	80	Λ.	constant current	included	
SG12 / ring Ø 120 cm blue / black anvil / blue wires / black dimmer	110-2400	LED 350 mA	interch. LED	15x1W 15W	2100	2700	80	A+	plug driver*	(memory last step)	1

p. 59

cable from lamp to plug 250 cm

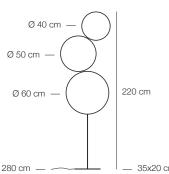
p. 58



wall 50 cm ca

Sorry Giotto 1 / table lamp	voltage	source	type	watt	lumen	K	CRI	en. class	driver/transformer	dimmer
SG1 / blue ring / rough iron base / blue wire / nickel/black dimmer	220-240V (EU plug only)	constant current LED 350 mA	interch. LED	4x1W 4W	560	2700	80	A+	constant current plug driver (EU plug only)	included (memory 100%)
SG1PL / blue ring / rough iron base / blue wire / nickel/black dimmer	110-240V (all other plugs)	constant current LED 350 mA	interch. LED	4x1W 4W	560	2700	80	A+	constant current plug driver (all other plugs)*	included (memory last step)





Sorry Giotto 3 / standing lamp	voltage	source	type	watt	lumen	К	CRI	en. class	driver/transformer	dimmer
SG3 / blue rings / black base and stem / blue wires / black dimmer	110-240V	constant current LED 350 mA	interch. LED	16x1W 16W	2240	2700	80	A+	constant current plug driver*	included (memory last step)

Light Stick

[Finishes] // Nickel coating (metal plating process) is chosen by the designer for its elegant and warm finish. To prevent any natural oxidation process, it requires regular cleaning. In alternative to nickel coating, customized finishes (i.e. chrome plating) can be provided upon request.

[Note] // The lumen value refers to the rated lumen output of the light source; for the lamp's output please refer to our bim files (see website). / (*) Our LEDs can be dimmed by using compatible dimmers tested specifically to dim very low loads. We suggest checking the minimum load of the dimmer before installation. / (**) The plug driver 110-240V is supplied with the electrical plug suitable for the market of reference only. Please specify in stage of order if the destination of the product differs from your standard.

p. 65







Light Stick CW / wall or ceiling lamp	voltage	source	type	watt	lumen	K	CRI	en. class	driver/transformer	dimming	
LSP4 / nickel rod and base				4x1W	560						
LSP4G / satin gold rod and base	240V (110V available with not dimmable driver)	(110V available	constant current	interch. LED	4W	000	2700	80	A+	constant current	YES
LSP6 / nickel rod and base		LED 350 mA	Interest. EED	6x1W	840	2700	00	AT	driver	IGBT/Triac*	
LSP6G / satin gold rod and base				6W	040						
LSP8 / nickel rod and base	240V (110V available on request)		OV ovoiloble CONSTANT CURRENT	interch LED	8x1W	8x1W 1120		80	A+	constant current	YES
LSP8G / satin gold rod and base		available LED 350 mA Interch. LED		8W	1120	2700	80	AT	driver	IGBT/Triac*	

base Ø 9x3,5 cm / H ledge 17 cm

p. 66



Light Stick V / wall lamp	voltage	source	type	watt	lumen	К	CRI	en. class	driver/transformer	dimming
LSPV6 / nickel vertical rod and base	240V (110V available	constant current	interch. LED	6x1W	840	2700	90	۸.	constant current	YES
LSPV6G / satin gold vertical rod and base	with not dimmable driver)	LED 350 mA	intercil. LED	6W	640	2100	80	A+	driver	IGBT/Triac*

H ledge 17 cm



85 cm Ø 7x7 cm | ■

Light Stick T / table lamp	voltage	source	type	watt	lumen	К	CRI	en. class	driver/transformer	dimmer
LS6 / nickel rod / black base / black cable / nickel/black dimmer	110 040\/	constant current	interch. LED	6x1W	840	2700	80	۸.	constant current	included
LS6G / satin gold rod / black base / black cable / black dimmer	110-240V	LED 350 mA	interch. LED	6W	640	2/00	80	A+	plug driver**	(memory last step)

p. 69

183 cm

Light Stick F / standing lamp	voltage	source	type	watt	lumen	K	CRI	en. class	driver/transformer	dimmer
LSF10B / black rod / black base / black wires / black dimmer										
LSF10 / nickel rod / black base / black wires / black dimmer	110-240V	constant current LED 350 mA	interch. LED	10x1W 10W	1400	2700	80	A+	constant current plug driver**	included (memory last step)
LSF10G / satin gold rod / black base / black wires / black dimmer										

Wa Wa

Ø 8x8 cm | 🛓

[Finishes] // Nickel coating (metal plating process) is chosen by the designer for its elegant and warm finish. To prevent any natural oxidation process, it requires regular cleaning. In alternative to nickel coating, customized finishes (i.e. chrome plating) can be provided upon request. / Brass (an alloy of copper and zinc) is a very elegant finish, yellow-gold in colour, with an excellent corrosion resistance. We use it untreated, therefore it may oxidise with time. Regular cleaning helps preserving its original appearance and slow down the ageing process, which might be anyway accelerated by the weather, frequent handling or conditions of high humidity. / Copper is a very malleable and ductile metal, chosen for its high thermal and electrical conductivity, as well as for its typical reddish-orange colour. We use it untreated, therefore it may oxidise with time, forming a green patina. Regular cleaning helps preserving its original appearance and slow down the ageing process, which might be anyway accelerated by the weather, frequent handling or conditions of high humidity.

[Note] // The **lumen** value refers to the rated lumen output of the light source; for the lamp's output please refer to our bim files (see website). / (*) Our LEDs can be dimmed by using compatible dimmers tested specifically to dim very low loads. We suggest checking the minimum load of the dimmer before installation. / (**) The plug driver 110-240V is supplied with the electrical plug suitable for the market of reference only. Please specify in stage of order if the destination of the product differs from your standard.



Wa Wa T / table lamp	voltage	source	type	watt	lumen	K	CRI	en. class	driver/transformer	dimmer
WW / nickel structure, base and sticks / glass lens / blue wires / nickel/black dimmer	110-240V	constant current LED 350 mA	interch. LED	3x1W 3W	420	2700	80	A+	constant current plug driver**	included (memory last step)





Wa Wa F / standing lamp	voltage	source	type	watt	lumen	K	CRI	en. class	driver/transformer	dimmer
WWF / nickel structure, base and sticks / glass lens / black wires / black dimmer	110-240V	constant current	interch. LED	5x1W	700	2700	80	Δ.	constant current	included
WWFBR / brass base and structure / copper sticks / glass lens / black wires / black dimmer	110-2400	LED 350 mA	Intercti. LED	5W	700	2700	00	A+	plug driver**	(memory last step)

base cod. WWF: 20x20 cm base cod. WWFBR: 16x16 cm

p. 76



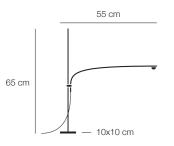
Wa Wa W / wall lamp	voltage	source	type	watt	lumen	K	CRI	en. class	driver/transformer	dimming	
WWP / nickel structure, base and sticks / glass lens / blue wires	OV (110V available not dimmable)	constant current LED 350 mA	interch. LED	3x1W 3W	420	2700	80	A+	constant current driver	YES IGBT/Triac*	

H ledge 26 cm

p. 77

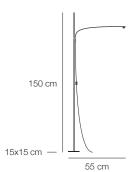


Miss Stick / table lamp	voltage	source	type	watt	lumen	K	CRI	en. class	driver/transformer	dimmer
MS / nickel structure and base / glass lens / blue wire / nickel/black dimmer	110-240V	constant current LED 350 mA	interch. LED	1x1W	140	2700	80	A+	constant current plug driver**	included (memory last step)



Uau T / table lamp	voltage	source	type	watt	lumen	K	CRI	en. class	driver/transformer	dimmer
UAU / nickel structure and base / glass lens / blue wire / nickel/black dimmer	110-240V	constant current LED 350 mA	interch. LED	1x1W	140	2700	80	A+	constant current plug driver**	included (memory last step)





Uau F / standing lamp	voltage	source	type	watt	lumen	К	CRI	en. class	driver/transformer	dimmer
UAUF / nickel structure and base / glass lens / blue wire / nickel/black dimmer	110-240V	constant current LED 350 mA	interch. LED	1x1W	140	2700	80	A+	constant current plug driver**	included (memory last step)

Atman

[Note] // The lumen value refers to the rated lumen output of the light source; for the lamp's output please refer to our bim files (see website). / (*) The plug driver 110-240V is supplied with the electrical plug suitable for the market of reference only. Please specify in stage of order if the destination of the product differs from your standard.

n. 82



Atman / table lamp	voltage	source	type	watt	lumen	K	CRI	en. class	driver/transformer	dimmer
AT / oval crystal glass / nickel base / blue wire / nickel/black dimmer	220-240V (EU plug only)	constant current LED 350 mA	interch. LED	1x1W	140	2700	80	A+	constant current plug driver (EU plug only)	included (memory 100%)
ATPL / oval crystal glass / nickel base / blue wire / nickel/black dimmer	110-240V (all other plugs)	constant current LED 350 mA	interch. LED	1x1W	140	2700	80	A+	constant current plug driver (all other plugs)*	included (memory last step)



Giulietta


[Note] // The lumen value refers to the rated lumen output of the light source; for the lamp's output please refer to our bim files (see website).

p. 87

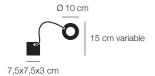


Giulietta BE T / battery table lamp	battery	source	type	watt	lumen	K	CRI	en. class	battery charger	dimmer
GBB / black hoop and base / brass rod	Li-iON 3,7V	a a natant valta a a	I FD boord	1x2.8W	000	0700	- 00	Δ.	input 110/240V	in aluded to use
GBBR / vintage brass hoop and base / brass rod	4100 mA/h	constant voltage	LED board	1x2,800	283	2700	>90	A+	output 5V@1,2 A (EU plug only)	included touch

p. 88



Giulietta BE F / battery standing lamp	battery	source	type	watt	lumen	К	CRI	en. class	battery charger	dimmer	
GBFB / black hoop and base / brass rod	Li-iON 3,7V	constant voltage	LED board	1x2.8W	283	2700	> 00	۸.	input 110/240V output 5V@1,2 A	included touch	
GBFBR / vintage brass hoop and base / brass rod	4100 mA/h	constant voltage	LED board	132,800	283	2700	>90	A+	(EU plug only)	included touch	



Giulietta W / wall lamp	voltage	source	type	watt	lumen	K	CRI	en. class	driver/transformer	dimming
GPB / black structure / black hoop	110V or 240V	constant voltage LED 5V	I ED board	1v2 9\\\	283	2700	>90	Λ.	constant voltage driver	included touch-less
GPNC / black structure / nickel hoop	110V or 240V		LED board	1x2,8W	283	2700	>90	A+	constant voltage driver	(memory last step)





Giulietta T / USB table lamp	voltage	source	type	watt	lumen	К	CRI	en. class	driver/transformer	dimmer
GB / black structure / black hoop / black wire	110-240V	constant voltage LED 5V	LED board	1x2,8W	283	2700	>90	۸.	USB plug driver 5V	included touch-less
GNC / black structure / nickel hoop / black wire	110-2400	Constant voltage LED 5V	LED board	1X2,800	283	2700	>90	A+	(EU plug only)	(memory last step)

p. 93		
	~ 0	Ø 10 cm
105 cm		130 cm variable
		— 15x15 cm

Giulietta F / USB standing lamp	voltage	source	type	watt	lumen	K	CRI	en. class	driver/transformer	dimmer
GFB / nickel base and rod / black flex / black hoop / black wire	110-240V	constant voltage LED 5V	LED boom	1x2,8W	283	2700	>90	Δ.	USB plug driver 5V	included touch-less
GFNC / nickel base and rod / black flex / nickel hoop / black wire	110-2400	Constant voltage LED 5V	e LED 5V LED board	132,800	X2,8VV 283		>90	A+	(EU plug only)	(memory last step)

Jackie O

[Finishes] // Nickel coating (metal plating process) is chosen by the designer for its elegant and warm finish. To prevent any natural oxidation process, it requires regular cleaning. In alternative to nickel coating, customized finishes (i.e. chrome plating) can be provided upon request. / Satin steel - the standard modular metal bases are composed of a satin steel plate mounted on a white lacquered metal frame and fixed to it by nickel square-head screws. On request we can supply the plate white matt lacquered as the frame.

[Note] // The lumen value refers to the rated lumen output of the light source; for the lamp's output please refer to our bim files (see website). / (*) Our LEDs can be dimmed by using compatible dimmers tested specifically to dim very low loads. We suggest checking the minimum load of the dimmer before installation.

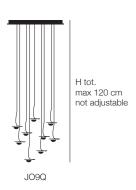


Jackie O JC / IC / pendant lamp	voltage	source	type	watt	lumen	K	CRI	en. class	driver/transformer	dimming
JOJC / mod. JC / nickel jack connection / blue wire / nickel curl		constant current	LED Jack/interch.	1x1W	140	0700	80	۸.	not included	
JOIC / mod. IC / nickel plate with tensioner / blue wire / nickel curl	-	LED 350 mA	interch. LED	IXIVV	140	2700	80	A+	available on request	-

installation hole Jackie O JC Ø 1,25 cm installation hole Jackie O IC Ø 5,5 cm

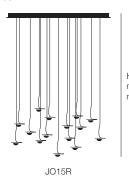






Jackie O Chandelier 6 / 9 / 12 / pendant lamp	voltage	source	type	watt	lumen	К	CRI	en. class	driver/transformer	dimming
JO6Q / satin steel base 30x30 cm / blue wires / nickel curls				6x1W 6W	840					
JO9Q / satin steel base 30x30 cm / blue wires / nickel curls	230V (110V available 110V/Push dimm.)	constant current LED 350 mA	LED Jack/interch.	9x1W 9W	1260	2700	80	A+	constant current driver	YES IGBT/Triac*
JO12Q / satin steel base 30x30 cm / blue wires / nickel curls				12x1W 12W	1680					

p. 98



H tot. max 120 cm not adjustable

Jackie O Chandelier 15 / 20 / 24 / pendant lamp	voltage	source	type	watt	lumen	K	CRI	en. class	driver/transformer	dimming
JO15Q / satin steel base 60x60 cm / blue wires / nickel curls				15x1W	0400					
JO15R / satin steel base 150x30 cm / blue wires / nickel curls				15W	2100					
JO20Q / satin steel base 60x60 cm / blue wires / nickel curls	110V or 240V	constant current	LED Jack/interch.	20x1W	2800	2700	80	A+	constant current	YES
JO20R / satin steel base 150x30 cm / blue wires / nickel curls	110V or 240V	LED 350 mA	LED Jack/Interch.	20W	2800		80	A+	driver	IGBT/Triac*
JO24Q / satin steel base 60x60 cm / blue wires / nickel curls				24x1W	3360					
JO24R / satin steel base 150x30 cm / blue wires / nickel curls				24W	3360					

PostKrisi

[Finishes] // Hand painting is chosen for its deliberate textured effect and uniqueness of result. Any irregularities or unevenness in the coating cannot be considered defect, but rather a hallmark of the artisanal crafting process. / Brass (an alloy of copper and zinc) is a very elegant finish, yellow-gold in colour, with an excellent corrosion resistance. We use it untreated, therefore it may oxidise with time. Regular cleaning helps preserving its original appearance and slow down the ageing process, which might be anyway accelerated by the weather, frequent handling or conditions of high humidity. / Copper is a very malleable and ductile metal, chosen for its high thermal and electrical conductivity, as well as for its typical reddish-orange colour. We use it untreated, therefore it may oxidise with time, forming a green patina. Regular cleaning helps preserving its original appearance and slow down the ageing process, which might be anyway accelerated by the weather, frequent handling or conditions of high humidity. / Nickel coating (metal plating process) is chosen by the designer for its elegant and warm finish. To prevent any natural oxidation process, it requires regular cleaning. In alternative to nickel coating, customized finishes (i.e. chrome plating) can be provided upon request. / Satin steel - the standard modular metal bases are composed of a satin steel plate mounted on a white lacquered metal frame and fixed to it by nickel square-head screws. On request we can supply the plate white matt lacquered as the frame.

[Note] // The lumen value refers to the rated lumen output of the light source; for the lamp's output please refer to our bim files (see website). / (*) LED bulbs can be dimmed using compatible dimmers, which have been tested specifically for dimming very low loads. The manufacturers of LED bulbs are required to draw up a list of suggested dimmers for the dimming of their products, with an indication of the maximum number of bulbs dimmable with the various types of dimmer. / (**) Mains voltage LED modules and COB LED are dimmable using IGBT (trailing edge) dimmers designed specifically for LED sources. Their dimming is extremely delicate: incompatible dimmers may cause irreparable damage to the LED. Some dimmers on the market have a NO button (Normally Open) or are specific connector socket-mounted or recessed. They are generally inserted into junction boxes; their limited thickness facilitates the installer's task and makes the dimmer fit for installation even in shallow boxes. Dimmers with an integrated radio dimmer for both manual (NO button) and wireless control are also available. It is important to note that during adjustment the dimming appears less precise, with some flickering. Furthermore some types of dimmer, even if they have been recommended by the manufacturers themselves, have visible flickering (almost essentially down to a minimum) depending on the mains and on the type of interference present. The problem can be solved by increasing the minimum value setting of the potentiometer on the dimmer. Low voltage DALI or 1...10V versions available on request. / (***) The plug driver 110-240V is supplied with the electrical plug suitable for the market of reference only. Please specify in stage of order if the destination of the product differs from your standard.

p. 102

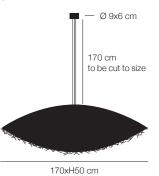


PostKrisi 50 / 51 / pendant lamp	voltage	source	type	watt	lumen	K	CRI	en. class	driver/transformer	dimming
PK50LN / PostKrisi 50 / shade 85x35 cm natural / grey braided cable / nickel base										_
PK50LW / PostKrisi 50 / shade 85x35 cm white / grey braided cable / nickel base										
PK50LG / PostKrisi 50 / shade 85x35 cm gold / grey braided cable / nickel base										
PK50LS / PostKrisi 50 / shade 85x35 cm silver / grey braided cable / nickel base	110V (bulb not	mains voltage LED	E27 bulb	lb 1x8W	900	2700	≥80	A	-	YES
PK51LN / PostKrisi 51 / shade 115x40 cm natural / grey braided cable / nickel base	supplied)-240V		E27 builb		900		≥80	A++		IGBT/Triac*
PK51LW / PostKrisi 51 / shade 115x40 cm white / grey braided cable /nickel base										
PK51LG / PostKrisi 51 / shade 115x40 cm gold / grey braided cable / nickel base										
PK51LS / PostKrisi 51 / shade 115x40 cm silver / grey braided cable / nickel base										

weight: PK50 1,5 kg / PK51 2,8 kg

Available on request with LED silver crowned bulb (code LLC31)

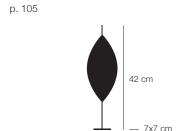




PostKrisi 52 / pendant lamp	voltage	source	type	watt	lumen	К	CRI	en. class	driver/transformer	dimming
PK52LN / natural shade / grey braided cables / nickel base										
PK52LW / white shade / grey braided cables / nickel base	110V (bulbs not	mains voltage LED	E27 bulb	3x8W	2700	2700	≥80	A++		YES
PK52LG / gold shade / grey braided cables / nickel base	supplied)-240V	mains voitage LLD	L27 build	24W	2700	2700	200	ATT	-	IGBT/Triac*
PK52LS / silver shade / grey braided cables / nickel base										

Available on request with LED silver crowned bulbs (code LLC31)

weight 3 kg



PostKrisi 10 Malagolina / table lamp	voltage	source	type	watt	lumen	K	CRI	en. class	driver/transformer	dimmer
PKM10LN / natural shade / nickel base and structure / blue wire / nickel/black dimmer										
PKM10LW / white shade / nickel base and structure / blue wire / nickel/black dimmer	110-240V	constant current LED 350 mA	interch. LED	2x1W	000	0700	90	Δ.	constant current	included
PKM10LG / gold shade / nickel base and structure / blue wire / nickel/black dimmer	- 110-240V		Interch. LED	2W	280	2700	80	A+	plug driver***	(memory last step)
PKM10LS / silver shade / nickel base and structure / blue wire / nickel/black dimmer										

p. 106

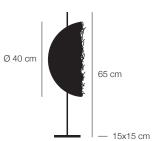
185 cm

							1
urrent interch. LED	8x1W 8W	1120	2700	80	A+	constant current plug driver***	included (memory last step

p. 107
Ø 60 cm
190 cm
— 20x20 cm

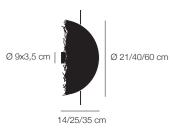
PostKrisi F 60 / standing lamp	voltage	source	type	watt	lumen	K	CRI	en. class	driver/transformer	dimmer
PKF60LW / white shade / nickel base and structure / black wires / black dimmer										
PKF60LG / gold shade / nickel base and structure / black wires / black dimmer	110-240V	constant current LED 350 mA	interch. LED	3x1W 3W	420	2700	80	A+	constant current plug driver***	included (memory last step)
PKF60LS / silver shade / nickel base and structure / black wires / black dimmer										





PostKrisi T 40 / table lamp	voltage	source	type	watt	lumen	K	CRI	en. class	driver/transformer	dimmer
PK40LW / white shade / nickel base and structure / blue wire / nickel/black dimmer										
PK40LG / gold shade / nickel base and structure / blue wire / nickel/black dimmer	110-240V	constant current LED 350 mA	interch. LED	2x1W 2W	280	2700	80	A+	constant current plug driver***	included (memory last step)
PK40LS / silver shade / nickel base and structure / blue wire / nickel/black dimmer										

p. 109



Ø 21 cm: rod H 22 cn	n
Ø 40 cm: rod H 60 cn	n
Ø 60 cm: rod H 80 cn	n

	PostKrisi W 21 / 40 / 60 / wall lamp	voltage	source	type	watt	lumen	К	CRI	en. class	driver/transformer	dimming
	PKP21LN / PostKrisi W 21 / shade Ø 21 cm natural / nickel base										
	PKP21LW / PostKrisi W 21 / shade Ø 21 cm white / nickel base										
m	PKP21LG / PostKrisi W 21 / shade Ø 21 cm gold / nickel base										
	PKP21LS / PostKrisi W 21 / shade Ø 21 cm silver / nickel base	110V or 240V									
	PKP40LW / PostKrisi W 40 / shade Ø 40 cm white / nickel base		constant current	intoroh LED	2x1W	280	2700	80	Δ.	constant current	NO
	PKP40LG / PostKrisi W 40/ shade Ø 40 cm gold / nickel base		LED 350 mA	interch. LED	2W	280	2700	80	A+	driver	av. on request
	PKP40LS / PostKrisi W 40 / shade Ø 40 cm silver / nickel base										
	PKP60LW / PostKrisi W 60 / shade Ø 60 cm white / nickel base										
	PKP60LG / PostKrisi W 60 / shade Ø 60 cm gold / nickel base										
	PKP60LS / PostKrisi W 60 / shade Ø 60 cm silver / nickel base										

p. 111



PostKrisi CW 70 / ceiling or wall lamp	voltage	source	type	watt	lumen	K	CRI	en. class	driver/transformer	dimming
PKCW7LVOG / gold shade	240V (available 110V	constant current LED	COB LED	1x15W	2200	2700	80	A	constant current	YES
PKCW7LVOS / silver shade	DALI dimmable)	CONSTANT CUITER LED	COB LED	IXIOVV	2200	2700	00	A++	LED driver	Triac

p. 113



PostKrisi 49 / pendant lamp	voltage	source	type	watt	lumen	К	CRI	en. class	driver/transformer	dimming
PK494LWG / shade Ø 40 cm white/gold / white braided cable / white base										
PK494LWS / shade Ø 40 cm white/silver / white braided cable / white base	110V (bulb not	110V (bulb not	E27 bulb	1x8W	000	2700	- 00			YES
PK496LWG / shade Ø 60 cm white/gold / white braided cable / white base	supplied)-240V	mains voltage LED		IX8VV	900	2700	≥80	A++	-	IGBT/Triac*
PK496LWS / shade Ø 60 cm white/silver / white braided cable / white base										i

Available on request with LED silver crowned bulb (code LLC31)





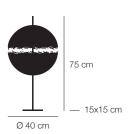


PostKrisi 49 / pendant lamp	voltage	source	type	watt	lumen	К	CRI	en. class	driver/transformer	dimming
PK498LWG / shade Ø 80 cm white/gold / white braided cable / white base										
PK498LWS / shade Ø 80 cm white/silver / white braided cable / white base	110V (bulbs not	mains voltage LED	E27 bulb	3x8W	2700	2700	≥80	A++		YES
PK4910LWG / shade Ø 100 cm white/gold / white braided cable / white base	supplied)-240V	mains voltage LED	L27 build	24W	2700	2700	200	ATT		IGBT/Triac*
PK4910LWS / shade Ø 100 cm white/silver / white braided cable / white base										

Available on request with LED silver crowned bulbs (code LLC31)

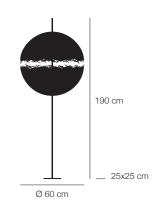
weight: Ø 80 cm 2,8 kg / Ø 100 cm 3 kg

p. 115



PostKrisi T 61 / table lamp	voltage	source	type	watt	lumen	K	CRI	en. class	driver/transformer	dimmer
PK61LN / natural shades / black base / brass rod / black cable and dimmer										
PK61LNNC / natural shades / nickel rod and base / black cable and dimmer	110V (bulbs not	mains voltage LED	E27 bulb	3x8W	2700	2700	≥80	A		included
PK61LW / white shades / black base / brass rod / black cable and dimmer	supplied)-240V	mains voitage LED	E27 Duib	24W	2700	2700	200	A++	-	(memory last step)
PK61LWNC / white shades / nickel rod and base / black cable and dimmer										

p. 116



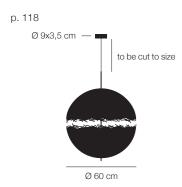
PostKrisi F 64 / standing lamp	voltage	source	type	watt	lumen	K	CRI	en. class	driver/transformer	dimmer
PK64LN / natural shades / black base / brass rod / black cable and dimmer										
PK64LNNC / natural shades / nickel rod and base / black cable and dimmer	110V (bulbs not	mains voltage LED	E27 bulb	3x8W	2700	2700	≥80	Δ		included
PK64LW / white shades / black base / brass rod / black cable and dimmer	supplied)-240V	mains voitage LED	E27 Duib	24W	2700	2700	200	A++	-	(memory last step)
PK64LWNC / white shades / nickel rod and base / black cable and dimmer										

p. 118
Ø 9x3,5 cm — to be cut to size

PostKrisi 65 / pendant lamp	voltage	source	type	watt	lumen	К	CRI	en. class	driver/transformer	dimming
PK65LN / shades Ø 40 cm natural / brass structure / black cable and base										
PK65LNNC / shades Ø 40 cm natural / nickel structure and base / black cable	110V (bulbs not	mains voltage LED	E27 bulb	3x8W	2700	2700	≥80	A		YES
PK65LW / shades Ø 40 cm white / brass structure / black cable and base	supplied)-240V	mains voitage LED	E27 builb	24W	2700	2700	200	A++	-	IGBT/Triac*
PK65LWNC / shades Ø 40 cm white / nickel structure and base / black cable										

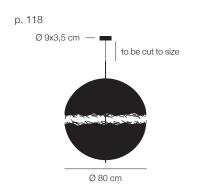
H 200 cm / H rod 63 cm / weight 2,5 kg





PostKrisi 66 / pendant lamp	voltage	source	type	watt	lumen	К	CRI	en. class	driver/transformer	dimming
PK66LN / shades Ø 60 cm natural / brass structure / black cable and base										
PK66LNNC / shades Ø 60 cm natural / nickel structure and base / black cable	110V (bulbs not	mains voltage LED	E27 bulb	3x8W	2700	2700	≥80	A++	_	YES
PK66LW / shades Ø 60 cm white / brass structure / black cable and base	supplied)-240V	mains voitage LLD	LET BUILD	24W	2700	2700	200	ATT		IGBT/Triac*
PK66LWNC / shades Ø 60 cm white / nickel structure and base / black cable										

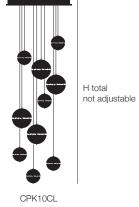
H 210 cm / H rod 83 cm / weight 3,5 kg $\,$



PostKrisi 67 / pendant lamp	voltage	source	type	watt	lumen	K	CRI	en. class	driver/transformer	dimming
PK67LN / shades Ø 80 cm natural / brass structure / black cable and base										
PK67LNNC / shades Ø 80 cm natural / nickel structure and base / black cable	110V (bulbs not	mains voltage LED	E27 bulb	3x8W	2700	2700	≥80	A++	_	YES
PK67LW / shades Ø 80 cm white / brass structure / black cable and base	supplied)-240V	mains voilage LLD	L27 Dulo	24W	2700	2700	200	ATT	_	IGBT/Triac*
PK67LWNC / shades Ø 80 cm white / nickel structure and base / black cable										

H 220 cm / H rod 100 cm / weight 5 kg

p. 120



PostKrisi Chandelier / pendant lamp	voltage	source	type	watt	lumen	K	CRI	en. class	driver/transformer	dimming
CPK3QL / satin base 30x30 cm / 3x PK14 / H 180 cm				3x1,5W 4,5W	450					
CPK5QL / satin base 30x30 cm / 5x PK14 / H 180 cm				5x1,5W 7,5W	750					
CPK7CL / satin base Ø 40 cm / 7x PK14 / H 180 cm	110V or 240V	extra-low-voltage	G4 bulb			2700	85	A+	low voltage driver	YES Triac
CPK7QL / satin base 60x60 cm / 7x PK14 / H 180 cm	1100 01 2400	12V DC LED	G4 DUID	7x1,5W 10,5W	1050	2100	33	At	low voltage driver	TES IIIac
CPK7RL / satin base 90x30 cm / 3x PK20 and 4x PK14 / H 180 cm				10,5W						
CPK10CL / satin base Ø 78 cm / 4x PK20 and 6x PK14 / H 300 cm				10x1,5W 15W	1500					

PK14 = PostKrisi sphere Ø 14 cm natural with jack

PK20 = PostKrisi sphere Ø 20 cm natural with jack

p. 120




PostKrisi/Sweet Light Chandelier / pendant lamp	voltage	source	type	watt	lumen	К	CRI	en. class	driver/transformer	dimming
CPKSL7CL / satin base Ø 40 cm / 3x PK14 and 4x SL / H 180 cm				7x1,5W 10,5W	1050					
CPKSL15CL / satin base Ø 78 cm / 6x PK14 and 9x SL / H 300 cm				15x1,5W 22,5W	2250					
CPKSL24RL / satin base 150x30 cm / 9x PK14 and 15x SL / H 400 cm	110V or 240V	extra-low-voltage 12V DC LED	G4 bulb	24x1,5W 36W	3600	2700	85	A+	low voltage driver	YES Triac*
CPKSL35QL / satin base 90x90 cm / 15x PK14 and 20x SL / H 400 cm				35x1,5W 52,5W	5250					
CPKSL50RL / satin base 150x60 cm / 16x PK14 and 34x SL / H 400 cm				50x1,5W 75W	7500					

PK14 = PostKrisi sphere Ø 14 cm natural with jack

SL = Sweet Light Ø 10 cm aluminium with jack

For further models see also Sweet Light Chandelier page 46





PostKrisi W 71 / wall or ceilling lamp	voltage	source	type	watt	lumen	К	CRI	en. class	driver/transformer	dimming
PK71STLBU / blue										
PK71STLR / red	110V or 240V	constant voltage	low voltage	60W	8000	3000	>95	A++	constant voltage	YES DALI / 1 10V /
PK71STLW / white	1100 01 2400	24V LED	LED strip	0000	8000	3000	793	ATT	driver	PUSH
PK71STLY / yellow										

H ledge 15 cm

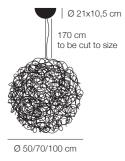
Fil de Fer

[Finishes] // Nickel coating (metal plating process) is chosen by the designer for its elegant and warm finish. To prevent any natural oxidation process, it requires regular cleaning. In alternative to nickel coating, customized finishes (i.e. chrome plating) can be provided upon request. / Rough iron (untreated metal) is chosen by the designer specifically because of its uniqueness and its natural ageing property. The appearance of any uneven rust patches does not constitute a defect, since it is a typical sign of the ageing process, which might be considerably accelerated in conditions of high humidity or direct exposure to outdoor weathering.

[Cables] // (s) suspension cable. / (el) electrical cable.

[Note] // The lumen value refers to the rated lumen output of the light source; for the lamp's output please refer to our bim files (see website).

p. 124



Fil de Fer / pendant lamp	voltage	source	type	watt	lumen	K	CRI	en. class	driver/transformer	dimming
F5SL / Ø 50 cm aluminium / steel cable ^(s) / grey braided cable ^(e) / nickel base				12x1,5W	1800					
F5SLG / Ø 50 cm matt gold anodized / steel cable ^(s) / gold braided cable ^(e) / gold-plated base				18W	1800					
F7SL / Ø 70 cm aluminium / steel cable ^(s) / grey braided cable ^(e) / nickel base	110V or 240V	extra-low-voltage	G4 bulb	18x1,5W	0700	2700	85	Δ.	electronic 12V DC	YES Triac
F7SLG / Ø 70 cm matt gold anodized / steel cable ^(s) / gold braided cable ^(e) / gold-plated base	110V Or 240V	12V DC LED	G4 buib	27W	2700	2700	85	A+	low voltage	YES INAC
F10SL / Ø 100 cm aluminium / steel cable ^(s) / grey braided cable ^(e) / nickel base				27W 27V	2000					
F10SLG / Ø 100 cm matt gold anodized / steel cable(s) / gold braided cable(e) / gold-plated base				36W	3600					

weight: Ø 50 8 kg / Ø 70 10 kg / Ø 100 16 kg

p. 127

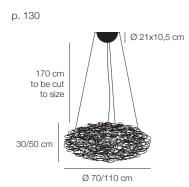


Fil de Fer Nuvola / pendant lamp	voltage	source	type	watt	lumen	K	CRI	en. class	driver/transformer	dimming	
FNVAL / mod. A / aluminium / steel cables ^(s) / grey braided cable ^(e) / nickel base				24x1,5W 36W	3600						
FNVEL / mod. E / aluminium / steel cables ^(s) / grey braided cable ^(e) / nickel base	110V or 240V	extra-low-voltage 12V DC LED	G4 bulb	36x1,5W 54W	5400	2700	85	A+	electronic 12V DC low voltage	YES Triac	
FNVFL / mod. F / aluminium / steel cables ^(s) / grey braided cable ^(e) / nickel base				44x1,5W 66W	6600						

Further dimensions and gold finish available on request.

 $\begin{array}{l} \textbf{mod. A} \ / \ 120x50x \ H \ 35 \ cm \ / \ base \ \varnothing \ 21x10,5 \ cm \\ \textbf{mod. E} \ / \ 200x80x \ H \ 50 \ cm \ / \ base \ \varnothing \ 25x12,5 \ cm \\ \textbf{mod. F} \ / \ 240x140x \ H \ 50 \ cm \ / \ base \ \varnothing \ 25x12,5 \ cm \\ \textbf{cables} \ 170 \ cm \ to \ be \ cut \ to \ size \\ \end{array}$





Fil de Fer Ovale / pendant lamp	voltage	source	type	watt	lumen	К	CRI	en. class	driver/transformer	dimming
F7SVL / Ø 70 cm aluminium / steel cables ^(s) / grey braided cable ^(e) / nickel base				20x1,5W	3000					
$ F7SVLG \ / \ \emptyset \ 70 \ cm \ matt \ gold \ anodized \ / \ steel \ cables^{(s)} \ / \ gold \ braided \ cable^{(e)} \ / \ gold-plated \ base $	110V or 240V	extra-low-voltage	G4 bulb	30W	3000	2700	85	A+	electronic 12V DC	YES Triac
F11SVL / Ø 110 cm aluminium / steel cables $^{(s)}$ / grey braided cable $^{(e)}$ / nickel base	1100 01 2400	12V DC LED	G4 Build	26x1,5W	3900	2700	00	AT	low voltage	TEO IIIac
F11SVLG / Ø 110 cm matt gold anodized / steel cables $^{(s)}$ / gold braided cable $^{(el)}$ / gold-plated base				39W	3300					

weight: Ø 70 8 kg / Ø 110 17 kg

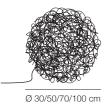
p. 131



Fil de Fer CW Ovale / ceiling or wall lamp	voltage	source	type	watt	lumen	K	CRI	en. class	driver/transformer	dimming
F4PVL / Ø 45x25 cm aluminium / nickel base				8x1,5W	1200					
F4PVLG / Ø 45x25 cm matt gold anodized / gold-plated base	- 220-240V	extra-low-voltage	G4 bulb	12W	1200	2700	85	۸.	electronic 12V DC	YES Triac
F7PVL / Ø 70x30 cm aluminium / nickel base	220-2400	12V DC LED	G4 DUID	10x1,5W	1500	2/00	85	A+	low voltage	TEO ITIAC
F7PVLG / Ø 70x30 cm matt gold anodized / gold-plated base				15W	1500					

H ledge Ø 45: 25 cm / Ø 70: 30 cm

p. 133



Fil de Fer F / floor lamp	voltage	source	type	watt	lumen	K	CRI	en. class	driver/transformer	dimmer	
F3L / Ø 30 cm aluminium / grey braided cable / nickel dimmer				8x1,5W	1200						
F3LG / Ø 30 cm gold / gold braided cable / nickel dimmer				12W	1200						
F5L / Ø 50 cm aluminium / grey braided cable / nickel dimmer				10x1,5W	1500						
F5LG / Ø 50 cm gold / gold braided cable / nickel dimmer	110V or 240V	extra-low-voltage	G4 bulb	15W	1300	2700	85	Δ.	low voltage	included	
F7L / Ø 70 cm aluminium / grey braided cable / nickel dimmer	1100 01 2400	12V DC LED	G4 buib	15x1,5W	2250	2700	65	A+	plug driver	(memory last step)	
F7LG / Ø 70 cm gold / gold braided cable / nickel dimmer		-			22,5W	2230					
F10L / Ø 100 cm aluminium / grey braided cable / nickel dimmer				20x1,5W	3000						
F10LG / Ø 100 cm gold / gold braided cable / nickel dimmer				30W	3000						

12V cable: 170 cm / plug cable: 100 cm

p. 135



Sweet Light Chandelier / pendant lamp	voltage	source	type	watt	lumen	K	CRI	en. class	driver/transformer	dimming
CSL3QL / 3x Sweet Light Ø 10 cm / satin base 30x30 cm / H 180 cm				3x1,5W 4,5W	450					
CSL5QL / 5x Sweet Light Ø 10 cm / satin base 30x30 cm / H 180 cm				5x1,5W 7,5W	750					
CSL7CL / 7x Sweet Light Ø 10 cm / satin base Ø 40 cm / H 180 cm				7x1,5W	1050					
CSL7QL / 7x Sweet Light Ø 10 cm / satin base 60x60 cm / H 180 cm	110V or 240V	or 240V extra-low-voltage G4 bulb 2700 85	۸.	A+ electronic 12V DC						
CSL10CL / 10x Sweet Light Ø 10 cm / satin base Ø 78 cm / H 180 cm	1100 01 2400	12V DC LED	G4 buib	10x1,5W 15W	1500	2700	85	A+	low voltage	YES Triac
CSL15QL / 15x Sweet Light Ø 10 cm / satin base 60x60 cm / H 300 cm		15x1,5 22,5W		15x1,5W 22,5W	2250					
CSL20CL / 20x Sweet Light Ø 10 cm / satin base Ø 78 cm / H 300 cm			20x1,5W 30W	3000						
CSL35CL / 35x Sweet Light Ø 10 cm / satin base Ø 78 cm / H 400 cm				35x1,5W	5250					

Standard version with aluminium Sweet Light spheres.

For further models see also PostKrisi Chandelier page 42.





Sweet Light T / table lamp	voltage	source	type	watt	lumen	К	CRI	en. class	driver/transformer	dimmer
SLL / Ø 10 cm aluminium / blue wire										
SLLBR / Ø 10 cm brass / blue wire	110V-240V	extra low voltage 12V DC LED	G4 bulb	1x1,5W	150	2700	85	A+	low voltage plug driver	included touch (on the sphere)
SLLS / Ø 10 cm silver / blue wire										(or the spriere)

cable: 250 cm

p. 137

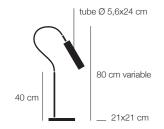


Uomo della Luce S / table lamp	voltage	source	type	watt	lumen	K	CRI	en. class	driver/transformer	dimmer
USL / rough iron structure / sphere Ø 10 cm aluminium / nickel/black dimmer / black wires	110V-240V	extra low voltage 12V DC LED	G4 bulb	1x1,5W	150	2700	85	A+	low voltage plug driver	included (memory last step)

Lucenera

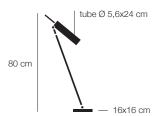
[Finishes] // Nickel coating (metal plating process) is chosen by the designer for its elegant and warm finish. To prevent any natural oxidation process, it requires regular cleaning. In alternative to nickel coating, customized finishes (i.e. chrome plating) can be provided upon request. / Carbon and fiberglass tubes. The production of the tubes is partially craftmade. Any imperfection in the texture is a peculiarity of the product and sign of craftsmanship. The quality of the tubes is guaranteed by using LED bulbs only, preferably with the max wattage included in our standard products.

[Note] // The lumen value refers to the rated lumen output of the light source; for the lamp's output please refer to our bim files (see website). / (*) LED bulbs can be dimmed using compatible dimmers, which have been tested specifically for dimming very low loads. The manufacturers of LED bulbs are required to draw up a list of suggested dimmers for the dimming of their products, with an indication of the maximum number of bulbs dimmable with the various types of dimmer.



Lucenera 200 / table lamp	voltage	source	type	watt	lumen	К	CRI	en. class	driver/transformer	dimmer
L200L / black tube/base/flexible pipe / nickel stand and details	240V (110V available with on/off - bulb not	mains voltage LED	GU10 bulb	1x5,5W	375	3000	00	۸.		included
L200LW / white tube/base/flexible pipe / nickel stand and details	supplied)	mains voltage LED	GO TO BUID	133,500	3/5	3000	90	A+	-	(memory 0%)





Lucenera 500 / table lamp	voltage	source	type	watt	lumen	K	CRI	en. class	driver/transformer	dimmer
L500L / black tube/base/stand / nickel details	240V (110V available with on/off - bulb not	mains voltage LED	GU10 bulb	1x5,5W	275	3000	90			included
L500LW / white tube/base/stand / nickel details	supplied)	mains voltage LED	GOTO builb	IX5,5VV	3/5	3000	90	A+	-	(memory 0%)

p. 143



Lucenera 504 / pendant lamp	voltage	source	type	watt	lumen	K	CRI	en. class	driver/transformer	dimming	
L504L / black tube and base / metal braided cable / nickel details	110V (bulb not	maina valtaga I FD	CLI40 build	1E.EVA	375	3000	00	Δ.		YES	
L504LW / white tube and base / metal braided cable / nickel details	supplied)-240V	mains voltage LED	GU10 bulb	1x5,5vv	3/5	3000	90	A+	-	IGBT/Triac*	

p. 144-145





tubes Ø 5,6x24 cm

L503LW / Lucenera 503 / white tubes/base/rods / nickel details

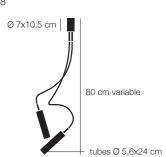
Lucenera 502 / 503 / wall lamp	voltage	source	type	watt	lumen	K	CRI	en. class	driver/transformer	dimming
L502L / Lucenera 502 / black tube/base/rod / nickel details	110V (bulb not	mains voltage LED	GU10 bulb	1x5,5W	375	3000	90	Λ.		NO on/off switch
L502LW / Lucenera 502 / white tube/base/rod / nickel details	supplied)-240V	mains voltage LLD	GO TO BUILD	133,344	373	3000	30	A+	-	included
L503L / Lucenera 503 / black tubes/base/rods / nickel details	110V (bulbs not			2x5,5W						NO
L503LW / Lucenera 503 / white tubes/base/rods / nickel details	supplied)-240V	mains voltage LED	GU10 bulb	11W	750	3000	90	A+	-	on/off switch included

base 10x10x3,5 cm / $\not\vdash$ ledge 35/50 cm variable



Lucenera 506 / standing lamp	voltage	source	type	watt	lumen	K	CRI	en. class	driver/transformer	dimmer	1
L506L / black tube/base/stand / nickel details	110V (bulb not	mains voltage LED	CLHO bulb	1x5.5W	375	3000	90	۸.		included	i
L506LW / white tube/base/stand / nickel details	supplied)-240V	mains voltage LED	GU10 bulb	1X0,000	3/5	3000	90	A+	-	(memory last step)	





Lucenera 206 / ceiling lamp	voltage	source	type	watt	lumen	K	CRI	en. class	driver/transformer	dimming
L20680L / black tubes/base/flexible pipes / nickel details	110V (bulbs not	mains voltage LED	GU10 bulb	2x5,5W	750	3000	90	۸.		YES IGBT/Triac*
L20680LW / white tubes/base/flexible pipes / nickel details	supplied)-240V	mains voltage LED	GO TO BUID	11W	750	3000	90	A+	-	IGBT/Triac*

p. 149



Lucenera 202 / wall lamp	voltage	source	type	watt	lumen	K	CRI	en. class	driver/transformer	dimming
L202L / black tube/base/flexible pipe / nickel details	110V (bulb not	maina valtaga I FD	GU10 bulb	1x5.5W	375	2000	00	۸.		YES
I 202I W / white tuhe/base/flexible nine / nickel details	supplied)-240V	mains voltage LED	GU TU DUID	1x5,500	3/5	3000	90	A+	-	IGBT/Triac*

p. 150



Lucenera 207 / standing lamp	voltage	source	type	watt	lumen	К	CRI	en. class	driver/transformer	dimmer	
L207L / black tube/base/flexible pipe / nickel stand and details	110V (bulb not	maina valtaga I ED	GU10 bulb	175 5/1/	375	3000	00	۸.		included	
I 207I W / white tube/hase/flexible nine / nickel stand and details	supplied)-240V	mains voltage LED	GO TO BUID	180,000	3/5	3000	90	A+	=	(memory last step)	



Lucenera 208 / standing lamp	voltage	source	type	watt	lumen	K	CRI	en. class	driver/transformer	dimmer
L208L / black tubes/base/flexible pipes / nickel stands and details	110V (bulbs not	mains voltage LED	GU10 bulb	2x5,5W	750	2000	00	Δ.		included
L208LW / white tubes/base/flexible pipes / nickel stands and details	supplied)-240V	mains voitage LED	GO TO BUID	11W	750	3000	90	A+	-	(memory last step)





Stchu-Moon

[Finishes] // Rough iron (untreated metal) is chosen by the designer specifically because of its uniqueness and its natural ageing property. The appearance of any uneven rust patches does not constitute a defect, since it is a typical sign of the ageing process, which might be considerably accelerated in conditions of high humidity or direct exposure to outdoor weathering. / Nickel coating (metal plating process) is chosen by the designer for its elegant and warm finish. To prevent any natural oxidation process, it requires regular cleaning. In alternative to nickel coating, customized finishes (i.e. chrome plating) can be provided upon request.

[Cables] // (s) suspension cable. / (el) electrical cable.

[Note] // The **lumen** value refers to the rated lumen output of the light source; for the lamp's output please refer to our bim files (see website). / (*) LED bulbs can be dimmed using compatible dimmers, which have been tested specifically for dimming very low loads. The manufacturers of LED bulbs are required to draw up a list of suggested dimmers for the dimming of their products, with an indication of the maximum number of bulbs dimmable with the various types of dimmer. / (**) The plug driver 110-240V is supplied with the electrical plug suitable for the market of reference only. Please specify in stage of order if the destination of the product differs from your standard.



Stchu-Moon 02 230V / pendant lamp	voltage	source	type	watt	lumen	K	CRI	en. class	driver/transformer	dimming
SM24230LS / Ø 40 cm silver (exterior black) / black cable / nickel base										
SM24230LG / Ø 40 cm gold (exterior black) / black cable / nickel base										
SM24230LC / Ø 40 cm copper (exterior black) / black cable / nickel base	110V (bulb not	not	FOZ hadh	1x8W	900	2700	≥80	A		YES
SM26230LS / Ø 60 cm silver (exterior black) / black cable / nickel base	supplied)-240V	mains voltage LED	E27 bulb	IXOVV	900	2700	≥80	A++	-	IGBT/Triac*
SM26230LG / Ø 60 cm gold (exterior black) / black cable / nickel base										
SM26230LC / Ø 60 cm copper (exterior black) / black cable / nickel base										

Available on request with LED silver crowned bulb (code LLC31)

weight: Ø 40 cm 1,8 kg / Ø 60 cm 2,8 kg



Stchu-Moon 02 230V / pendant lamp	voltage	source	type	watt	lumen	K	CRI	en. class	driver/transformer	dimming
SM28230LS / Ø 80 cm silver (exterior black) / black cables / nickel base										
SM28230LG / Ø 80 cm gold (exterior black) / black cables / nickel base										
SM28230LC / Ø 80 cm copper (exterior black) / black cables / nickel base	110V (bulbs not		5071 "	3x8W	0700	0700				YES
SM210230LS / Ø 100 cm silver (exterior black) / black cables / nickel base	supplied)-240V	mains voltage LED	E27 bulb	24W	2700	2700	≥80	A++	-	IGBT/Triac*
SM210230LG / Ø 100 cm gold (exterior black) / black cables / nickel base										
SM210230LC / Ø 100 cm copper (exterior black) / black cables / nickel base										

Available on request with LED silver crowned bulbs (code LLC31)

weight: Ø 80 cm 6,5 kg / Ø 100 cm 7,5 kg





Stchu-Moon 02 / pendant lamp	voltage	source	type	watt	lumen	K	CRI	en. class	driver/transformer	dimming
SM24LS / Ø 40 cm silver (exterior black) / steel spoons / black cable and base										
SM24LG / Ø 40 cm gold (exterior black) / steel spoons / black cable and base										
SM24LC / Ø 40 cm copper (exterior black) / steel spoons / black cable and base	240V (110V available	24V DC	LED board	2x5W	1000	2600-2800 perceived	80	_	electronic 24V DC	YES Triac
SM26LS / Ø 60 cm silver (exterior black) / steel spoons / black cable and base	on request)	LED board	LLD board	10W	1000	range	80		low voltage	TES IIIac
SM26LG / Ø 60 cm gold (exterior black) / steel spoons / black cable and base										
SM26LC / Ø 60 cm copper (exterior black) / steel spoons / black cable and base										

weight: Ø 40 cm 2 kg / Ø 60 cm 3,5 kg



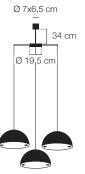




Stchu-Moon 02 / pendant lamp	voltage	source	type	watt	lumen	K	CRI	en. class	driver/transformer	dimming
SM28LS / Ø 80 cm silver (exterior black) / steel spoons / steel cable ^[6] / black cable ^[6] and base										
SM28LG / Ø 80 cm gold (exterior black) / steel spoons / steel cable ^(s) / black cable ^(e) and base										
SM28LC / Ø 80 cm copper (exterior black) / steel spoons / steel cable(s) / black cable(e) and base	240V (110V available	24V DC	LED board	4x5W	2000	2600-2800 perceived	80	_	electronic 24V DC	YES Triac
SM210LS / Ø 100 cm silver (exterior black) / steel spoons / steel cable ^(s) / black cable ^(e) and base	on request)	LED board	LED board	20W	2000	range	80	A	low voltage	YES INAC
SM210LG / Ø 100 cm gold (exterior black) / steel spoons / steel cable(s) / black cable(s) and base										
SM210LC / Ø 100 cm copper (exterior black) / steel spoons / steel cable ^[6] / black cable ^[6] and base										

weight: Ø 80 cm 6,5 kg / Ø 100 cm 7,5 kg

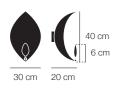
p. 156



3x Ø 40 cm
H max 190 cm / tot. Ø 105 cm / weight 13,5 cm
3x Ø 60 cm
H max 200 cm / tot. Ø 145 cm / weight 18,5 cm

Stchu-Moon 02 Chandelier / pendant lamp dimming voltage CRI driver/transformer type watt en. class source lumen SM234LS / Ø 40 cm silver (exterior black) / steel spoons / black cables and structure SM234LG / Ø 40 cm gold (exterior black) / steel spoons / black cables and structure 240V (110V available on request 1..10V or push dimm.) 2600-2800 perceived SM234LC / Ø 40 cm copper (exterior black) / steel spoons / black cables and structure 24V DC LED board 6x5W 30W electronic 24V DC low voltage YES Triac LED board 3000 80 SM236LS / Ø 60 cm silver (exterior black) / steel spoons / black cables and structure range SM236LG / Ø 60 cm gold (exterior black) / steel spoons / black cables and structure SM236LC / Ø 60 cm copper (exterior black) / steel spoons / black cables and structure

p. 159



Stchu-Moon 05 / wall lamp	voltage	source	type	watt	lumen	K	CRI	en. class	driver/transformer	dimming
SM5LS / silver (exterior white) / steel spoon / white base	240V					0000 0000				
SM5LG / gold (exterior white) / steel spoon / white base	(110V available on request 110V or	24V DC LED board	LED board	1x5W	500	2600-2800 perceived range	80	A	electronic 24V DC low voltage	YES Triac
SM5LC / copper (exterior white) / steel spoon / white base	push dimm.)					range				

p. 160



Stchu-Moon 06 / wall lamp	voltage	source	type	watt	lumen	K	CRI	en. class	driver/transformer	dimming
SM6LS / silver (exterior black) / nickel flex and bulb cover / aluminium base										
SM6LG / gold (exterior black) / brass flex / nickel bulb cover / aluminium base	110V (bulb not supplied)-240V	mains voltage LED	E14 bulb	1x10W	800	2700	≥80	A+	-	YES IGBT/Triac*
SM6LC / copper (exterior black) / brass flex / nickel bulb cover / aluminium base										

H ledge 15/20 cm variable



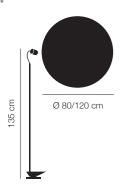




Stchu-Moon R / recessed lamp	voltage	source	type	watt	lumen	K	CRI	en. class	driver/transformer	dimming
SMI14S / Ø 14 cm silver (bulb not included)										
SMI14G / Ø 14 cm gold (bulb not included)	-	mains voltage	GU10 bulb not included	-	-	-	-	-	-	-
SMI14C / Ø 14 cm copper (bulb not included)										
LS4 / LED bulb	220-240V	mains voltage LED	GU10 bulb	5,5W	375	3000	90	A+	-	YES IGBT/Triac*

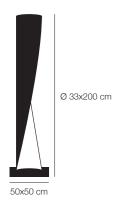
installation hole Ø 13 cm / max depth 15 cm

p. 164

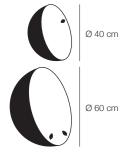


Stchu-Moon 08 / wall/standing lamp	voltage	source	type	watt	lumen	K	CRI	en. class	driver/transformer	dimmer
SM88LS / Ø 80 cm silver (exterior grey matt) / nickel light structure / black anvil										
SM88LG / Ø 80 cm gold (exterior grey matt) / nickel light structure / black anvil										
SM88LC / Ø 80 cm copper (exterior grey matt) / nickel light structure / black anvil	110V or 240V	low voltage LED 12V	GU5.3 bulb	1x7W	630	3000	80	Δ.		included
SM812LS / Ø 120 cm silver (exterior grey matt) / nickel light structure / black anvil	1100 01 2400	low voltage LED 12V	GOS.3 Build	1277	030	3000	00	A+	-	(memory last step)
SM812LG / Ø 120 cm gold (exterior grey matt) / nickel light structure / black anvil										
SM812LC / Ø 120 cm copper (exterior grey matt) / nickel light structure / black anvil										

p. 165



Stchu-Moon 09 / standing lamp	voltage	source	type	watt	lumen	К	CRI	en. class	driver/transformer	dimmer
SM9LS / silver (rough iron ext.) / steel spoons / metal braided cable / black dimmer/cable										
SM9LG / gold (rough iron ext.) / steel spoons / metal braided cable / black dimmer/cable	110-240V	24V DC LED board (1x candle included)	LED board	2x5W 10W	1000	2600-2800 perceived range	80	А	low voltage plug driver**	included (memory last step)
SM9LC / copper (rough iron ext.) / steel spoons / metal braided cable / black dimmer/cable						raige				



Stchu-Moon 01 / floor lamp	voltage	source	type	watt	lumen	K	CRI	en. class	driver/transformer	dimmer
SM14LS / Ø 40 cm silver (ext. black) / steel spoon / metal braided cable / black dimmer/cable										
SM14LG / Ø 40 cm gold (ext. black) / steel spoon / metal braided cable / black dimmer/cable				1x5W	500					
SM14LC / Ø 40 cm copper (ext. black) / steel spoon / metal braided cable / black dimmer/cable	110-240V	24V DC	LED board			2600-2800 perceived	80	Δ	low voltage	included
SM16LS / Ø 60 cm silver (ext. black) / steel spoons / metal braided cable / black dimmer/cable	110 240	LED board	EED Board			range	00		plug driver**	(memory last tep)
SM16LG / Ø 60 cm gold (ext. black) / steel spoons / metal braided cable / black dimmer/cable				2x5W 10W	1000					
SM16LC / Ø 60 cm copper (ext. black) / steel spoons / metal braided cable / black dimmer/cable										

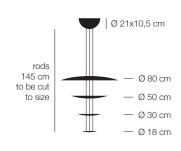




Macchina della Luce

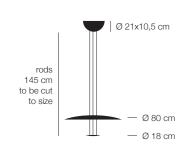
[Finishes] // Nickel coating (metal plating process) is chosen by the designer for its elegant and warm finish. To prevent any natural oxidation process, it requires regular cleaning. In alternative to nickel coating, customized finishes (i.e. chrome plating) can be provided upon request. / Brass (an alloy of copper and zinc) is a very elegant finish, yellow-gold in colour, with an excellent corrosion resistance. We use it untreated, therefore it may oxidise with time. Regular cleaning helps preserving its original appearance and slow down the ageing process, which might be anyway accelerated by the weather, frequent handling or conditions of high humidity.

[Note] // The lumen value refers to the rated lumen output of the light source; for the lamp's output please refer to our bim files (see website). / (*) LED bulbs can be dimmed using compatible dimmers, which have been tested specifically for dimming very low loads. The manufacturers of LED bulbs are required to draw up a list of suggested dimmers for the dimming of their products, with an indication of the maximum number of bulbs dimmable with the various types of dimmer.



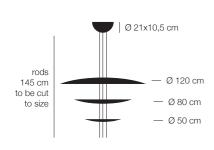
Macchina della Luce mod. A / pendant lamp	voltage	source	type	watt	lumen	K	CRI	en. class	driver/transformer	dimming
MALG / discs Ø 80-50-30-18 cm / gold / nickel base / brass rods										
MALS / discs Ø 80-50-30-18 cm / silver / nickel base / aluminium rods	220-240V	24V DC LED board	LED board	7x6W 42W	4410	2600-2800 perceived range	80	A+	electronic 24V DC low voltage	YES Triac
MALC / discs Ø 80-50-30-18 cm / copper / nickel base / brass rods						range				
MALG110V / discs Ø 80-50-30-18 cm / gold / nickel base / brass rods						2000 2000				
MALS110V / discs Ø 80-50-30-18 cm / silver / nickel base / aluminium rods	110V	24V DC LED board		7x6W 42W	4410	2600-2800 perceived range	80	A+	electronic 24V DC low voltage	YES Triac
MALC110V / discs Ø 80-50-30-18 cm / copper / nickel base / brass rods						range				

weight 10 kg / rods 300 cm available on request



Macchina della Luce mod. B / pendant lamp	voltage	source	type	watt	lumen	K	CRI	en. class	driver/transformer	dimming
MBLG / discs Ø 80-18 cm / gold / nickel base / brass rods						2000 2000				
MBLS / discs Ø 80-18 cm / silver / nickel base / aluminium rods	220-240V	24V DC LED board	LED board	2x6W 12W	1260	2600-2800 perceived range	80	A+	electronic 24V DC low voltage	YES Triac
MBLC / discs Ø 80-18 cm / copper / nickel base / brass rods						range				
		I	I	1	1	1	I			I
MBLG110V / discs Ø 80-18 cm / gold / nickel base / brass rods						2600-2800				
MBLS110V / discs Ø 80-18 cm / silver / nickel base / aluminium rods	110V	24V DC LED board	LED board	2x6W 12W	1260	perceived range	80	A+	electronic 24V DC low voltage	YES Triac
MBLC110V / discs Ø 80-18 cm / copper / nickel base / brass rods										

weight 6 kg / rods 300 cm available on request

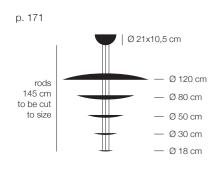


MCLC / discs Ø 120 (flying leaf)-80-50 cm / copper / nickel base / brass rods MCLG110V / discs Ø 120 (flying leaf)-80-50 cm / gold / nickel base / brass rods MCLG110V / discs Ø 120 (flying leaf)-80-50 cm / gold / nickel base / brass rods MCLG110V / discs Ø 120 (flying leaf)-80-50 cm / gold / nickel base / brass rods MCLG110V / discs Ø 120 (flying leaf)-80-50 cm / gold / nickel base / brass rods MCLG110V / discs Ø 120 (flying leaf)-80-50 cm / gold / nickel base / brass rods MCLG110V / discs Ø 120 (flying leaf)-80-50 cm / gold / nickel base / brass rods	Macchina della Luce mod. C / pendant lamp	voltage	source	type	watt	lumen	K	CRI	en. class	driver/transformer	dimming
MCL S110V / discs (2) 120 / flying least - 80-50 cm / silver / pickel base / aluminium rode 110V 24V DC LED board 7x6W 4410 perceived 80 A+ electronic 24V DC YES Tr	MCLS / discs Ø 120 (flying leaf)-80-50 cm / silver / nickel base / aluminium rods	220-240V		LED board		4410	perceived	80	A+		YES Triac
LED board 42W range low voltage	MCLG110V / discs Ø 120 (flying leaf)-80-50 cm / gold / nickel base / brass rods MCLS110V / discs Ø 120 (flying leaf)-80-50 cm / silver / nickel base / aluminium rods	110V	24V DC LED board	LED board	7x6W 42W	4410	perceived	80	A+	electronic 24V DC low voltage	YES Triac

weight 13 kg / rods 300 cm available on request

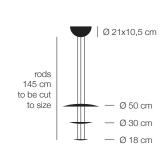






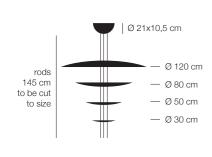
Macchina della Luce mod. D / pendant lamp	voltage	source	type	watt	lumen	K	CRI	en. class	driver/transformer	dimming
MDLG / discs Ø 120 (flying leaf)-80-50-30-18 cm / gold / nickel base / brass rods						2600-2800				
MDLS / discs Ø 120 (flying leaf)-80-50-30-18 cm / silver / nickel base / aluminium rods	220-240V	24V DC LED board	LED board	10x6W 60W	6300	perceived range	80	A+	electronic 24V DC low voltage	YES Triac
MDLC / discs Ø 120 (flying leaf)-80-50-30-18 cm / copper / nickel base / brass rods						14.5				
MDI 0440// F										
MDLG110V / discs Ø 120 (flying leaf)-80-50-30-18 cm / gold / nickel base / brass rods						2600-2800				
MDLS110V / discs Ø 120 (flying leaf)-80-50-30-18 cm / silver / nickel base / aluminium rods	110V	24V DC LED board	LED board	8x6W 48W	5040	perceived range	80	A+	electronic 24V DC low voltage	YES Triac
MDLC110V / discs Ø 120 (flying leaf)-80-50-30-18 cm / copper / nickel base / brass rods										

weight 16 kg / rods 300 cm available on request



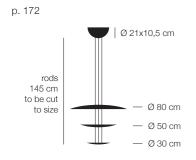
Macchina della Luce mod. E / pendant lamp	voltage	source	type	watt	lumen	K	CRI	en. class	driver/transformer	dimming
MELG / discs Ø 50-30-18 cm / gold / nickel base / brass rods						2600-2800				
MELS / discs Ø 50-30-18 cm / silver / nickel base / aluminium rods	220-240V	24V DC LED board	LED board	4x6W 24W	2520	perceived range	80	A+	electronic 24V DC low voltage	YES Triac
MELC / discs Ø 50-30-18 cm / copper / nickel base / brass rods						l ango				
				1						1
MELG110V / discs Ø 50-30-18 cm / gold / nickel base / brass rods						2600-2800				
MELS110V / discs Ø 50-30-18 cm / silver / nickel base / aluminium rods	110V	24V DC LED board	LED board	4x6W 24W	2520	perceived range	80	A+	electronic 24V DC low voltage	YES Triac
MELC110V / discs Ø 50-30-18 cm / copper / nickel base / brass rods						1				

weight 6 kg / rods 300 cm available on request



Macchina della Luce mod. F / pendant lamp	voltage	source	type	watt	lumen	K	CRI	en. class	driver/transformer	dimming
MFLG / discs Ø 120 (flying leaf)-80-50-30 cm / gold / nickel base / brass rods MFLS / discs Ø 120 (flying leaf)-80-50-30 cm / silver / nickel base / aluminium rods MFLC / discs Ø 120 (flying leaf)-80-50-30 cm / copper / nickel base / brass rods	220-240V	24V DC LED board	LED board	9x6W 54W	5670	2600-2800 perceived range	80	A+	electronic 24V DC low voltage	YES Triac
MFLG110V / discs Ø 120 (flying leaf)-80-50-30 cm / gold / nickel base / brass rods MFLS110V / discs Ø 120 (flying leaf)-80-50-30 cm / silver / nickel base / aluminium rods MFLC110V / discs Ø 120 (flying leaf)-80-50-30 cm / copper / nickel base / brass rods	110V	24V DC LED board	LED board	8x6W 48W	5040	2600-2800 perceived range	80	A+	electronic 24V DC low voltage	YES Triac

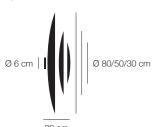
weight 15 kg / rods 300 cm available on request



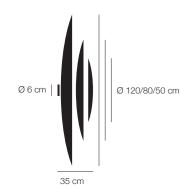
Macchina della Luce mod. I / pendant lamp	voltage	source	type	watt	lumen	K	CRI	en. class	driver/transformer	dimming
MILG / discs Ø 80-50-30 cm / gold / nickel base / brass rods		24V DC		5x6W		2600-2800			electronic 24V DC	
MILS / discs Ø 80-50-30 cm / silver / nickel base / aluminium rods	220-240V	LED board	LED board	30W	3150	perceived range	80	A+	low voltage	YES Triac
MILC / discs Ø 80-50-30 cm / copper / nickel base / brass rods										
		I					I			I
MILG110V / discs Ø 80-50-30 cm / gold / nickel base / brass rods						2600-2800				
MILS110V / discs Ø 80-50-30 cm / silver / nickel base / aluminium rods	110V	24V DC LED board	LED board	5x6W 30W	3150	perceived range	80	A+	electronic 24V DC low voltage	YES Triac
MILC110V / discs Ø 80-50-30 cm / copper / nickel base / brass rods										

weight 8 kg / rods 300 cm available on request





Macchina della Luce W mod. I / wall lamp	voltage	source	type	watt	lumen	K	CRI	en. class	driver/transformer	dimming
MPILW / discs Ø 80-50-30 cm / white / white base										
MPILG / discs Ø 80-50-30 cm / gold / gold base	110V (bulbs not	mains voltage LED	G9 bulbs	8x3,5W	2080	2700	>80	Δ.		YES
MPILS / discs Ø 80-50-30 cm / silver / silver base	supplied)-240V	mains voitage LED	de buibs	28W	2080	2700	>80	A+	-	IGBT/Triac
MPILC / discs Ø 80-50-30 cm / copper / copper base										



Macchina della Luce W mod. C / wall lamp	voltage	source	type	watt	lumen	К	CRI	en. class	driver/transformer	dimming
MPCLW / discs Ø 120-80-50 cm / white / white base										
MPCLG / discs Ø 120-80-50 cm / gold / gold base	110V (bulbs not	mains voltage LED	G9 bulbs	8x3,5W	2080	2200	>80	Δ.		YES
MPCLS / discs Ø 120-80-50 cm / silver / silver base	supplied)-240V	40V Mains voitage LED	G9 builds	28W	2060	2200	>80	A+	-	IGBT/Triac*
MPCLC / discs Ø 120-80-50 cm / copper / copper base										

Luci d'Oro

[Finishes] // Nickel coating (metal plating process) is chosen by the designer for its elegant and warm finish. To prevent any natural oxidation process, it requires regular cleaning. In alternative to nickel coating, customized finishes (i.e. chrome plating) can be provided upon request. / Brass (an alloy of copper and zinc) is a very elegant finish, yellow-gold in colour, with an excellent corrosion resistance. We use it untreated, therefore it may oxidise with time. Regular cleaning helps preserving its original appearance and slow down the ageing process, which might be anyway accelerated by the weather, frequent handling or conditions of high humidity. / Rough iron (untreated metal) is chosen by the designer specifically because of its uniqueness and its natural ageing property. The appearance of any uneven rust patches does not constitute a defect, since it is a typical sign of the ageing process, which might be considerably accelerated in conditions of high humidity or direct exposure to outdoor weathering.

[Note] // The lumen value refers to the rated lumen output of the light source; for the lamp's output please refer to our bim files (see website). / (*) LED bulbs can be dimmed using compatible dimmers, which have been tested specifically for dimming very low loads. The manufacturers of LED bulbs are required to draw up a list of suggested dimmers for the dimming of their products, with an indication of the maximum number of bulbs dimmable with the various types of dimmer. / (**) Our LEDs can be dimmed by using compatible dimmers tested specifically to dim very low loads. We suggest checking the minimum load of the dimmer before installation.

p. 179



Malagola 27 / pendant lamp	voltage	source	type	watt	lumen	K	CRI	en. class	driver/transformer	dimming
ML27LG / gold / black base and cable										
ML27LS / silver / black base and cable	110V-240V	constant current LED	COB LED	1x2W	300	2700	≥80	A++	constant current driver	NO
ML27LC / copper / black base and cable										

weight 0,9 kg





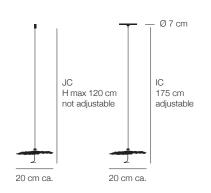
Malagola 55 / pendant lamp	voltage	source	type	watt	lumen	К	CRI	en. class	driver/transformer	dimming
ML55LG / gold / black-cloth cable / black base										
ML55LS / silver / black-cloth cable / black base	110V (bulb not supplied)-240V	mains voltage LED	E27 bulb	1x8W	900	2700	≥80	A++	-	YES IGBT/Triac*
ML55LC / copper / black-cloth cable / black base										

weight 1,7 kg

p. 179	
	— Ø 9x5 cm 170 cm to be cut to size
	45 cm
	110x45 cm

Malagola 110 / pendant lamp	voltage	source	type	watt	lumen	K	CRI	en. class	driver/transformer	dimming
ML110LG / gold / black-cloth cable / black base										
ML110LS / silver / black-cloth cable / black base	110V (bulbs not supplied)-240V	mains voltage LED	E27 bulb	3x8W 24W	2700	2700	≥80	A++	-	YES IGBT/Triac*
ML110LC / copper / black-cloth cable / black base										

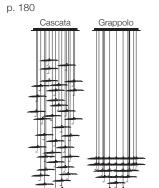
weight 4,5 kg



Gold Moon JC / IC / pendant lamp	voltage	source	type	watt	lumen	K	CRI	en. class	driver/transformer	dimming	
GMJC / mod. JC / nickel jack connection / black wire / black/gold wrap shade / copper curl	-	constant current LED Jack/interch.	LED Jack/interch.	- 1x1W	140	2700	80	A+	not included available on request	-	
GMIC / mod. IC / nickel plate with tensioner / black wire / black/gold wrap shade / copper curl		LED 350 mA	interch. LED								

Available in a minimum amount of 20 pieces (not available as single pendant)

installation hole mod. JC Ø 1,3 cm installation hole mod. IC Ø 5,5 cm

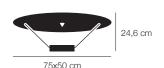


Gold Moon Chandelier / pendant lamp	voltage	source	type	watt	lumen	K	CRI	en. class	driver/transformer	dimming
CGM20CL / satin steel base / 20x black/gold wrap shades / copper curls / nickel jack / black wires				20x1W 20W	2880					
CGM25CL / satin steel base / 25x black/gold wrap shades / copper curls / nickel jack / black wires	110V or 240V	constant current LED 350 mA	interch. LED	25x1W 25W	3500	2700	80	A+	constant current driver	YES IGBT/Triac
CGM35CL / satin steel base / 35x black/gold wrap shades / copper curls / nickel jack / black wires				35x1W	4900					

Available with different base dimensions and pendants amount (minimum 20)

base Ø 78 cm / shades Ø 20 cm ca. / H max 300 cm not adjustable





DiscO / ceiling lamp	voltage	source	type	watt	lumen	К	CRI	en. class	driver/transformer	dimming
DSOLG / gold / polished aluminium and nickel details										
DSOLS / silver / polished aluminium and nickel details	240V (available 110V	constant current LED	COB LED	1x15W	2200	2700	80	A++	constant current	YES
DSOLC / copper / polished aluminium and nickel details	DALI dimmable)	CONSTANT CUITCH LED	OOD LED	1213	2200	2700	00	ATT	LED driver	Triac
DSOLW / white / polished aluminium and nickel details										

p. 186



Telchisugiò / wall lamp	voltage	source	type	watt	lumen	K	CRI	en. class	driver/transformer	dimming
TCSLG / gold / brass flex / aluminium base										
TCSLS / silver / nickel flex / aluminium base	220-240V (110V available on	low voltage LED	GU4 bulb	1x3,5W	140	2700	80	A	low voltage driver	NO
TCSLC / copper / brass flex / aluminium base	request)									

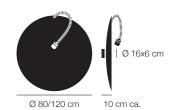
flex Ø 0,6x40 cm

p. 187



Luna W / wall lamp	voltage	source	type	watt	lumen	K	CRI	en. class	driver/transformer	dimming
LNW30G / gold / copper stick / brass flex										
LNW30S / silver / copper stick / brass flex	110V or 240V	constant current LED 350 mA	interch. LED	2x1W 2W	280	2700	80	A+	constant current driver	NO
LNW30C / copper / copper stick / brass flex										

p. 189



$Luna\ Piena\ 80\ /\ 120\ /\ ceiling\ or\ wall\ lamp$	voltage	source	type	watt	lumen	K	CRI	en. class	driver/transformer	dimming
LP80LG / Luna Piena 80 / gold flying leaf (exterior grey matt) / brass flex / white base										
LP80LS / Luna Piena 80 / silver flying leaf (exterior grey matt) / nickel flex / white base										
LP80LC / Luna Piena 80 / copper flying leaf (exterior grey matt) / brass flex / white base	220-240V (110V available on	low voltage LED 12V	GU5.3	1x7W	630	3000	80	A+	low voltage	YES
LP120LG / Luna Piena 120 / gold flying leaf (exterior grey matt) / brass flex / white base	request)	IOW VOITage LED 12V	GU5.3	1277	030	3000	80	A+	driver	IGBT/Triac
LP120LS / Luna Piena 120 / silver flying leaf (exterior grey matt) / nickel flex / white base										
LP120LC / Luna Piena 120 / copper flying leaf (exterior grey matt) / brass flex / white base										

Ø 80: flex Ø 1,3x50 cm Ø 120: flex Ø 1,5x80 cm

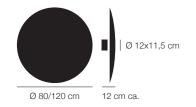




Full Moon 50 / 80 / 120 / wall lamp	voltage	source	type	watt	lumen	K	CRI	en. class	driver/transformer	dimming
FM50W / Full Moon 50 / white / nickel sticks / white base	0.40\/									
FM50G / Full Moon 50 / gold / nickel sticks / white base	240V (110V available not dimmable)			5x1W 5W	700					
FM50S / Full Moon 50 / silver / nickel sticks / white base	not diminable)									
FM80W / Full Moon 80 / white / nickel sticks / white base										
FM80G / Full Moon 80 / gold / nickel sticks / white base		constant current LED 350 mA	interch. LED			2700	80	A+	constant current driver	YES IGBT/Triac**
FM80S / Full Moon 80 / silver / nickel sticks / white base	240V (110V available			10x1W	1400					
FM120W / Full Moon 120 / white / nickel sticks / white base	1 10V or push dimmable)			10W	1400					
FM120G / Full Moon 120 / gold / nickel sticks / white base										
FM120S / Full Moon 120 / silver / nickel sticks / white base										

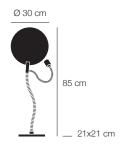
base Ø 14x3 cm / H ledge 15 cm

p. 191



Francesca 80 / 120 / wall lamp	voltage	source	type	watt	lumen	K	CRI	en. class	driver/transformer	dimming
FR8LWG / Francesca 80 / white/gold back side / white base										
FR8LG / Francesca 80 / gold / gold base										
FR8LS / Francesca 80 / silver / silver base										
FR8LC / Francesca 80 / copper / copper base	110V (bulbs not	mains voltage LED	G9 bulb	4x3,5W	1040	2700	>80	A+		YES
FR12LWG / Francesca 120 / white/gold back side / white base	supplied)-240V	mains voitage LED	G9 buib	14W	1040	2700	>60	A+	-	IGBT/Triac*
FR12LG / Francesca 120 / gold / gold base										
FR12LS / Francesca 120 / silver / silver base										
FR12LC / Francesca 120 / copper / copper base										

p. 192



Luce d'Oro T / table lamp	voltage	source	type	watt	lumen	К	CRI	en. class	driver/transformer	dimmer
LOLG / gold / brass flex / rough iron base / black switch and cable										
LOLS / silver / nickel flex / rough iron base / black switch and cable	110V or 240V	low voltage LED 12V	GU4 bulb	1x3,5W	140	2700	80	A	-	NO on/off switch included
LOLC / copper / brass flex / rough iron base / black switch and cable										Included

	Ø	50 cm	
	HIN HARMAN	3	
		and and	
			210/230 cm variable
150 cm			

Luce d'Oro F / standing lamp	voltage	source	type	watt	lumen	K	CRI	en. class	driver/transformer	dimmer
LOFLG / gold / brass flex / rough iron base and structure / black cable and dimmer										
LOFLS / silver / nickel flex / rough iron base and structure / black cable and dimmer	110V or 240V	low voltage LED 12V	GU5.3 bulb	1x7W	630	3000	80	A+	=	included (memory last step)
LOFLC / copper / brass flex / rough iron base and structure / black cable and dimmer										





Luna / table candle holder	voltage	source	type	watt	lumen	K	CRI	en. class	driver/transformer	dimming
LNG / gold / rough iron base										
LNS / silver / rough iron base	-	candle (included)	-	-	-	-	-	-	=	-
LNC / copper / rough iron base										

p. 195



Gemma / table candle holder	voltage	source	type	watt	lumen	К	CRI	en. class	driver/transformer	dimmer
GMG / gold / rough iron structure										
GMS / disc silver / rough iron structure	-	candle (included)	-	-	-	-	-	-	-	-
GMC / copper / rough iron structure		(ii ioidded)								

p. 196



Pepita 1 / 2 / recessed lamp

Colonna / standing lamp	voltage	source	type	watt	lumen	K	CRI	en. class	driver/transformer	dimmer
CNLG / gold interior (flying leaf) / rough iron coloumn / black dimmer										
CNLS / silver interior (flying leaf) / rough iron coloumn / black dimmer	110V (bulb not supplied)-240V	mains voltage LED	E27 bulb	1x17W	1900	2700	80	A+	-	included (memory last step)
CNLC / copper interior (flying leaf) / rough iron coloumn / black dimmer										

p. 197



	P1W / Pepita 1 / white shade Ø 8 cm / plasterboard panel 22x20 cm included									
	P1G / Pepita 1 / gold shade Ø 8 cm / plasterboard panel 22x20 cm included			1x1W	140					
$\left(\left(\right) \right)$	P1S / Pepita 1 / silver shade Ø 8 cm / plasterboard panel 22x20 cm included	constant current	LED Jack			2700	80	٨٠	not included	
	P2W / Pepita 2 / white shade Ø 14 cm / plasterboard panel 30x30 cm included	LED 350 mA	LED Jack			2700	80	A+	available on request	-
	P2G / Pepita 2 / gold shade Ø 14 cm / plasterboard panel 30x30 cm included			2x1W 2W	280					
Pepita 1 / Ø 8 cm / 1 LED Pepita 2 / Ø 14 cm / 2 LED	P2S / Pepita 2 / silver shade Ø 14 cm / plasterboard panel 30x30 cm included									

watt lumen K CRI en. class driver/transformer dimming





Turciù

[Finishes] // Nickel coating (metal plating process) is chosen by the designer for its elegant and warm finish. To prevent any natural oxidation process, it requires regular cleaning. In alternative to nickel coating, customized finishes (i.e. chrome plating) can be provided upon request. / Brass (an alloy of copper and zinc) is a very elegant finish, yellow-gold in colour, with an excellent corrosion resistance. We use it untreated, therefore it may oxidise with time. Regular cleaning helps preserving its original appearance and slow down the ageing process, which might be anyway accelerated by the weather, frequent handling or conditions of high humidity. / Rough iron (untreated metal) is chosen by the designer specifically because of its uniqueness and its natural ageing property. The appearance of any uneven rust patches does not constitute a defect, since it is a typical sign of the ageing process, which might be considerably accelerated in conditions of high humidity or direct exposure to outdoor weathering.

[Note] // The lumen value refers to the rated lumen output of the light source; for the lamp's output please refer to our bim files (see website). / (*) LED bulbs can be dimmed using compatible dimmers, which have been tested specifically for dimming very low loads. The manufacturers of LED bulbs are required to draw up a list of suggested dimmers for the dimming of their products, with an indication of the maximum number of bulbs dimmable with the various types of dimmer. / (**) Halogen version available until exhaustion of bulbs stock.

watt

144W

lumen

12960

2700

CRI

≥80

en. class

A+

driver/transformer

dimming

IGBT/Triac*

p. 201

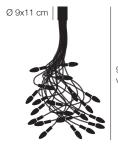


TRS36LNC / nickel flex (nickel lampholder) / satin nickel base TRS36LBR / brass flex (nickel lampholder) / satin nickel base

Turciù 36 / ceiling/pendant lamp

flex Ø 0,85 cm: 7x75 cm / 10x100 cm / 9x125 cm / 10x150 cm weight 20 kg

p. 201



90/160 cm variable

Turciù 21 / ceiling/pendant lamp	voltage	source	type	watt	lumen	K	CRI	en. class	driver/transformer	dimming
TRS21LNC / nickel flex (nickel lampholder) / satin nickel base	110V (bulbs not	mains voltage LED	E14 bulb	21x4W	7560	2700	≥80	۸.		YES
TRS21LBR / brass flex (nickel lampholder) / satin nickel base	supplied)-240V	mains voitage LED	E14 buib	84W	7560	2700	200	A+	-	IGBT/Triac*

voltage

110V (bulbs not

supplied)-240V

source

mains voltage LED

type

E14 bulb

flex Ø 0,85 cm: 5x100 cm / 16x150 cm weight 11 kg

p. 201



90/160 cm

Turciù 16 / ceiling/pendant lamp	voltage	source	type	watt	lumen	К	CRI	en. class	driver/transformer	dimming
TRS16LNC / nickel flex (nickel lampholder) / satin nickel base	110V (bulbs not	maina valtaga I ED	E14 bulb	16x4W	5760	2700	≥80	۸.		YES
TRS16LBR / brass flex (nickel lampholder) / satin nickel base	supplied)-240V	mains voltage LED	E14 buib	64W	3760	2700	200	A+	-	IGBT/Triac*

flex Ø 0,85 cm: 16x150 cm weight 9 kg







Turciù 9 / ceiling/pendant lamp	voltage	source	type	watt	lumen	K	CRI	en. class	driver/transformer	dimming
TRS9LNC / nickel flex (nickel lampholder) / satin nickel base	110V (bulbs not	maina valtaga I ED	E14 bulb	9x4W	3240	2700	≥80	۸.		YES
TRS9LBR / brass flex (nickel lampholder) / satin nickel base	supplied)-240V	mains voltage LED	E14 DUID	36W	3240	2700	≥80	A+	-	IGBT/Triac*

flex Ø 0,85 cm: 9x150 cm weight 5 kg

p. 202



Turciù 9 / wall lamp	voltage	source	type	watt	lumen	K	CRI	en. class	driver/transformer	dimming
TR9LNC / nickel flex (nickel lampholder) / satin nickel base	110V (bulbs not	maina valtana I FD	F14 bulb	9x4W	2040	0700	- 00	Δ.		YES
TR9LBR / brass flex (nickel lampholder) / satin nickel base	supplied)-240V	mains voltage LED	E14 DUID	36W	3240	2700	≥80	A+	-	IGBT/Triac*

flex Ø 0,85 cm: 9x75 cm

p. 203



Turciù 5 / wall lamp	voltage	source	type	watt	lumen	К	CRI	en. class	driver/transformer	dimming
TR5LNC / nickel flex (nickel lampholder) / nickel base	110V (bulbs not	maine veltage LED	E14 bulb	5x4W	1000	2700	≥80	Δ.		YES IGBT/Triac*
TR5LBR / brass flex (nickel lampholder) / nickel base	supplied)-240V	mains voltage LED	E14 DUID	20W	1800	2/00	280	A+	-	IGBT/Triac*

flex Ø 0,85 cm: 5x75 cm

p. 204



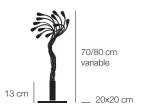
Turciù 3 / 2 / wall lamp	voltage	source	type	watt	lumen	К	CRI	en. class	driver/transformer	dimming
TR3LNC / Turciù 3 / nickel flex (nickel lampholder) / nickel base	110V (bulbs not	mains voltage LED	E14 bulb	3x4W	1080	2700	≥80	Δ.		YES
TR3LBR / Turciù 3 / brass flex (nickel lampholder) / nickel base	supplied)-240V	mains voltage LED	E14 DUID	12W	1080	2700	280	A+	-	IGBT/Triac*



TR2LNC / Turciù 2 /nickel flex (nickel lampholder) / nickel base	110V (bulbs not	mains voltage LED	E14 bulb	2x4W	720	2700	> 90	۸.	YES
TR2LBR / Turciù 2 / brass flex (nickel lampholder) / nickel base	supplied)-240V	mains voitage LED	E14 buib	8W	720	2700	≥80	A+	IGBT/Triac*

flex Ø 1,3 cm: 3/2x50 cm on request available with flex Ø 0,85 cm





Bonsai / table lamp	voltage	source	type	watt	lumen	K	CRI	en. class	driver/transformer	dimmer
BNBR / halogen / brass flex (nickel lampholder) / iron base / black cable and dimmer	240V (110V available on	mains voltage halogen	E14 bulb	12x15W 180W	1320	-	-	Е		in alunda d
BNLBR / LED / brass flex (nickel lampholder) / iron base / black cable and dimmer	request / bulbs not supplied)	mains voltage LED	E14 DUID	12x2,7W 32,4W	1800	2700	≥80	A+	-	included

flex Ø 0,6 cm: 12x60 cm

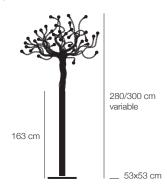
p. 206



Sottovento 15 / standing lamp	voltage	source	type	watt	lumen	K	CRI	en. class	driver/transformer	dimmer
SVLNC / Sottovento 15 / nickel flex (nickel lampholder) / iron structure / black cable and dimmer	240V (110V available on	maine valtage LED	E14 bulb	15x4W	5400	0700	- 00	Δ.		included
SVLBR / Sottovento 15 / brass flex (nickel lampholder) / iron structure / black cable and dimmer	request / bulbs not supplied)	mains voltage LED	E 14 DUID	60W	5400	2700	≥80	A+	-	Included

Sottovento 16: base 30x30 cm / flex Ø 0,85 16x150 cm Sottovento 15: base 40x40 cm / flex Ø 1,2 15x150 cm

p. 207



Albero della Luce / standing lamp	voltage	source	type	watt	lumen	K	CRI	en. class	driver/transformer	dimming	
ALLBR / brass flex (nickel lampholder) / iron structure / black cable	240V (110V available on request / bulbs not supplied)	mains voltage LED	E14 bulb	36x4W 144W	12960	2700	≥80	A+	-	wireless (remote control included)	

flex Ø 0,85 cm: 36x150 cm




Oggetti Senza Tempo [Finishes] // Nickel coating (metal plating process) is chosen by the designer for its elegant and warm finish. To prevent any natural oxidation process, it requires regular cleaning. In alternative to nickel coating, customized finishes (i.e. chrome plating) can be provided upon request. / Brass (an alloy of copper and zinc) is a very elegant finish, yellow-gold in colour, with an excellent corrosion resistance. We use it untreated, therefore it may oxidise with time. Regular cleaning helps preserving its original appearance and slow down the ageing process, which might be anyway accelerated by the weather, frequent handling or conditions of high humidity. / Copper is a very malleable and ductile metal, chosen for its high thermal and electrical conductivity, as well as for its typical reddish-orange colour. We use it untreated, therefore it may oxidise with time, forming a green patina. Regular cleaning helps preserving its original appearance and slow down the ageing process, which might be anyway accelerated by the weather, frequent handling or conditions of high humidity.

[Note] // The lumen value refers to the rated lumen output of the light source; for the lamp's output please refer to our bim files (see website). / (*) LED bulbs can be dimmed using compatible dimmers, which have been tested specifically for dimming very low loads. The manufacturers of LED bulbs are required to draw up a list of suggested dimmers for the dimming of their products, with an indication of the maximum number of bulbs dimmable with the various types of dimmer. / (**) The plug driver 110-240V is supplied with the electrical plug suitable for the market of reference only. Please specify in stage of order if the destination of the product differs from your standard. / (***) Our LEDs can be dimmed by using compatible dimmers tested specifically to dim very low loads. We suggest checking the minimum load of the dimmer before installation.

p. 211



EC 301 / wall or ceiling lamp	voltage	source	type	watt	lumen	К	CRI	en. class	driver/transformer	dimming	
EC301JB / black structure and base / brass joint and lens holder / glass lens	220-240V	constant current	COB LED	1x5W	600	0700	80	Δ	constant or most divisor	YES	
EC301JW / white structure and base / brass joint and lens holder / glass lens	220-240V	LED 500 mA	COB LED	5W	600	2/00	80	A++	constant current driver	IGBT/Triac***	

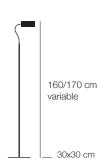


U. F Up / standing lamp	voltage	source	type	watt	lumen	K	CRI	en. class	driver/transformer	dimmer
UFUB / black rod/base/shade (internally gold) / steel silhouette with magnet	- 110-240V	constant current	COB LED	1x17W	2500	2700	80	Δ	plug driver **	included
UFUW / white rod/base/shade (internally gold) / steel silhouette with magnet	110-2400	LED 500 mA	COBILED	1217 VV	2300	2700	80	A++	plug driver	(memory last step)

max 23 cm ca.

U.W/wall lamp	voltage	source	type	watt	lumen	K	CRI	en. class	driver/transformer	dimmer
UWJB / black base and shade / brass joint	220-240V (110V available	constant current	COB LED	1x9W	1324	2700	80	A.,	constant current driver	YES
UWJW / white base and shade / brass joint	on request)	LED 270 mA	COB LED	12900	1324	2700	30	A++	Constant current univer	IGBT/Triac***



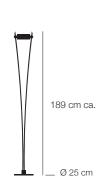


U. F Flex / standing lamp	voltage	source	type	watt	lumen	K	CRI	en. class	driver/transformer	dimmer
UFFB / black base and shade / brass flex	110.240\/	constant current	CORLED	1x15W	2200	2700	90	۸	plug drivor **	included
UFFW / white base and shade / brass flex	110-240V	LED 450 mA	COB LED	IXIOVV	2200	2700	80	A++	plug driver **	(memory last step)



U. W Flex / wall lamp	voltage	source	type	watt	lumen	К	CRI	en. class	driver/transformer	dimming	
UWFB / black base and shade / brass flex	220-240V (110V available on	constant current	COB LED	1x15W	2200	2700	80	Δ	accetant aumant divisi	YES Triac***	
UWFW / white base and shade / brass flex	request)	LED 450 mA	COBILED	IXIOVV	2200	2700	80	A++	constant current driver	YES INAC	

base:16x3x6 cm



Vi. F / standing lamp	voltage	source	type	watt	lumen	K	CRI	en. class	driver/transformer	dimmer
VIFB / black structure and shade / brass details	- 110-240V	constant current	COB LED	1x15W	2200	2700	90	A	plug driver **	included
VIFW / white structure and shade / brass details	110-2400	LED 450 mA	COBIED	IXIOV	2200	2700	80	A++	plug driver	(memory last step)



$Vi.\ W$ / wall lamp / 240V (110V available on request)	voltage	source	type	watt	lumen	К	CRI	en. class	driver/transformer	dimming
VIWB / black structure and shade / brass details	220-240V (110V available	constant current	CORLED	1x15W	2200	2700	90	۸.		YES Triac***
VIWW / white structure and shade / brass details	on request)	LED 450 mA	COB LED	IXIOVV	2200	2700	80	A+	-	TEO IIIaC





CicloItalia Flex C6 / ceiling lamp	voltage	source	type	watt	lumen	К	CRI	en. class	driver/transformer	dimming
CIC6B / black base and spotlights / brass flex and details / glass lens	(110V available	low voltage	GU 5.3 bulb	6x7W	3780	3000	90	۸.	low voltage LED	YES Triac*
CIC6W / white base and spotlights / brass flex and details / glass lens	on request)	LED 12V	GU 5.3 DUID	OX/VV	3/80	3000	80	A+	transformer	TEO INAC

flex: 5x Ø1,3x50 cm; 1x Ø1,2x100 cm



CicloItalia Flex W1 / wall lamp	voltage	source	type	watt	lumen	K	CRI	en. class	driver/transformer	dimming
CIW1B / black base and spotlight / brass flex and details / glass lens / with on/off	(110V available	low voltage	GU 5.3 bulb	1x7W	600	3000	80	Δ.	low voltage	NO
CIW1W / white base and spotlight / brass flex and details / glass lens / with on/off	on request)	LED 12V	GO 5.3 BUID	1X/VV	630	3000	80	A+	LED transformer	on/off switch

base: 17x5x4 cm ca.



CicloItalia Flex W2 / wall lamp	voltage	source	type	watt	lumen	K	CRI	en. class	driver/transformer	dimming
CIW2B / black base and spotlights / brass flex and details / glass lens	(110V available	low voltage	GU 5.3 bulb	2x7W	1260	3000	80	Λ.	low voltage	YES Triac*
CIW2W / white base and spotlights / brass flex and details / glass lens	on request)	LED 12V	GO 3.3 BUID	2////	1200	3000	30	A+	LED transformer	TEO IIIdC

base: 17x5x4 cm ca.



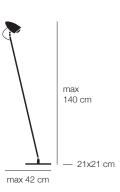
CicloItalia Flex F3 / standing lamp / 110-240V	voltage	source	type	watt	lumen	K	CRI	en. class	driver/transformer	dimmer
CIF3BM / black rod/base/spotlights / brass flex and details / glass lens	110-240V	low voltage LED 12V	GU 5.3 bulb	3x7W	1890	3000	80	Δ.	plug driver **	included
CIF3WM / white rod/base/spotlights / brass flex and details / glass lens	110-2400	10W VOILAGE LED 12V	GO 3.3 BUID	JA7 VV	1090	3000	80	AT	piug unvei	(memory last step)





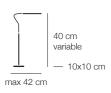
CicloItalia T / table lamp	voltage	source	type	watt	lumen	К	CRI	en. class	driver/transformer	dimmer
CIBR / brass base and structure / brass/black dimmer / black wire	220-240V	constant current LED 500 mA	COB LED	1x5W	600	2700	80	A++	plug driver max 18W	included

p. 218

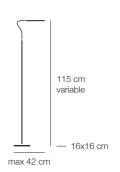


CicloItalia F / standing lamp	voltage	source	type	watt	lumen	К	CRI	en. class	driver/transformer	dimmer
CIFBR / black base / brass structure / black wire	220-240V	constant current	COB LED	1x5W	600	0700	80	Δ.	plug driver (EU plug only)	included touch (memory 0%)
CIFBRM / black base / brass structure / black dimmer and wire	110-240V	LED 350 mA	COB LED	VVGXI	600	2700	80	A+	plug driver**	included (memory last step)

p. 223



Lola T / table lamp	voltage	source	type	watt	lumen	K	CRI	en. class	driver/transformer	dimmer
LBR / brass structure / copper stick / black wire / brass/black dimmer	110-240V	constant current LED 350 mA	interch. LED	3x1W 3W	420	2700	80	A+	plug driver**	included (memory last step



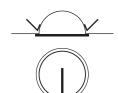
Lola F / standing lamp	voltage	source	type	watt	lumen	K	CRI	en. class	driver/transformer	dimmer
LFBR / brass structure / copper stick / black wire	220-240V	constant current	interel LED	3x1W	420	0700	80	Δ.	plug driver (EU plug only)	included touch (memory 0%
LFBRM / brass structure / copper stick / black dimmer and wire	110-240V	LED 350 mA	interch. LED	3W	420	2700	80	A+	plug driver**	included (memory last step)





Herem T / USB table lamp CRI voltage en. class driver/transformer source type watt lumen dimming constant voltage LED 5V USB plug driver 5V (EU plug only) included touch-less HRT / brass flex and shade 110-240V LED board 1x2,2W 160 3000 70 A+

p. 218



Ametista / recessed lamp	voltage	source	type	watt	lumen	K	CRI	en. class	driver/transformer	dimming	
AMI / nickel / nickel stick	-	constant current LED 350 mA	interch. LED	1x1W	140	2700	80	A+	not included available on request	-	

installation hole Ø 13 cm / max depth 7 cm

p. 229



Luce che dipinge / wall lamp	voltage	source	type	watt	lumen	К	CRI	en. class	driver/transformer	dimming	
LD5L / white canvas / black pipe / black wrap screen	240V (110V available on request)	extra-low-voltage 12V DC LED bulb	G4	1x1,5W	150	2700	85	A+	low voltage driver	NO	



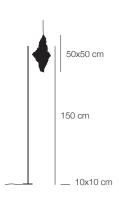
Miracolo / table candle holder	voltage	source	type	watt	lumen	K	CRI	en. class	driver/transformer	dimming
MRBR / brass flex and details	-	candle (included)	-	-	-	-	-	-	-	=







Nike / table lamp	voltage	source	type	watt	lumen	K	CRI	en. class	driver/transformer	dimmer
NKL / white ceramic chalk statue / nickel flex / glass lens / blue wire / nickel/black dimmer	220-240V (EU plug only)	constant current LED 350 mA	interch. LED	1x1W	140	2700	80	A+	constant current plug driver (EU plug only)	included (memory 100%)
NKLPL / white ceramic chalk statue / nickel flex / glass lens / blue wire / nickel/black dimmer	110-240V (all other plugs)	constant current LED 350 mA	interch. LED	1x1W	140	2700	80	A+	constant current plug driver (all other plugs)**	included (memory last step)




Shadow / standing lamp with net	voltage	source	type	watt	lumen	K	CRI	en. class	driver/transformer	dimmer	
SW / black structure / brass net / black wire and dimmer	110-240V	constant current LED 350 mA	interch. LED	1x1W	140	2700	80	A+	constant current plug driver**	included (memory last step)	



Medousê (outdoor)

[Note] // The **lumen** value refers to the rated lumen output of the light source; for the lamp's output please refer to our bim files (see website). / (*) Mains voltage LED modules and COB LED are dimmable using IGBT (trailing edge) dimmers designed specifically for LED sources. Their dimming is extremely delicate: incompatible dimmers may cause irreparable damage to the LED. Some dimmers on the market have a NO button (Normally Open) or are specific connector socket-mounted or recessed. They are generally inserted into junction boxes; their limited thickness facilitates the installer's task and makes the dimmer fit for installation even in shallow boxes. Dimmers with an integrated radio dimmer for both manual (NO button) and wireless control are also available. It is important to note that during adjustment the dimming appears less precise, with some flickering. Furthermore some types of dimmer, even if they have been recommended by the manufacturers themselves, have visible flickering (almost essentially down to a minimum) depending on the mains and on the type of interference present. The problem can be solved by increasing the minimum value setting of the potentiometer on the dimmer.

p. 239



$Medous\hat{e}\;W$ / wall lamp	voltage	source	type	watt	lumen	К	CRI	en. class	driver/transformer	dimming
MD3P / green glass / brass rod	110V or 240V	mains voltage LED	LED module IP64	1x17W	1650	2700	00	Δ.		VEQ*
MD3PTR / transparent glass / brass rod	110V OF 240V	mains voitage LED	LED Module IP64	IXI/VV	1650	2700	80	A+		150

p. 240



Medousê F / floor lamp	voltage	source	type	watt	lumen	K	CRI	en. class	driver/transformer	dimming
MD3 / Ø 30 cm / green glass / aluminium details / plug cable (code MDCV) not included										
MD3TR / Ø 30 cm / transparent glass / brass details / plug cable (code MDCV) not included	110V or 240V	mains voltage LED	LED module IP64	1x29W	2580	2700	80	A+		YES*
MD5 / \varnothing 50 cm / green glass / aluminium details / plug cable (code MDCV) not included	1100 01 2400	mains voitage LLD	LLD Module IP 04	182900	2300	2700	80	AT	_	ILS
MD5TR / Ø 50 cm / transparent glass / brass details / plug cable (code MDCV) not included										

weight: Ø 30 cm 15 kg / Ø 50 cm 31 kg



More (outdoor)

[Finishes] // Zinc plated metal is the material of the stems of the More collection. They are suitable for outdoor installation, but they are not immersion proof. On request we can supply stems suitable for this kind of installation into water.

[Cables] // (s) suspension cable. / (el) electrical cable.

[Note] // The lumen value refers to the rated lumen output of the light source; for the lamp's output please refer to our bim files (see website). / (*) IP specifics: lampholder IP65 (not protected against immersion); wires and connectors IP68; drivers IP67; IP average rate of the lamp 44.

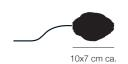
p. 244



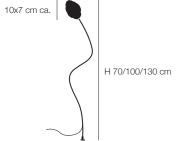
More / pendant lamp / driver and accessories not incl. (see pages 106-111)	voltage	source	type	watt	lumen	K	CRI	en. class	driver/transformer	dimming
MRS / transparent glass / steel cable ^(s) / grey-transparent cable ^(e)										
MRSA / amber glass / steel cable ^(s) / grey-transparent cable ^(e)	-	extra-low-voltage 12V DC LED bulb	G4 bulb (IP65 lampholder)*	1x1,5W	150	2700	85	A+	not included available on request	-
MRSGR / green glass / steel cable® / grev-transparent cable®										

weight 1 kg

p. 247



$More \ 0$ / floor lamp / driver and accessories not incl. (see pages 106-111)	voltage	source	type	watt	lumen	K	CRI	en. class	driver/transformer	dimming
MR0 / transparent glass / grey-transparent cable 300 cm										
MROA / amber glass / grey-transparent cable 300 cm	-	extra-low-voltage 12V DC LED bulb	G4 bulb (IP65 lampholder)*	1x1,5W	150	2700	85	A+	not included available on request	-
MROGR / green glass / grey-transparent cable 300 cm										



$More \ F \ / \ standing \ lamp \ / \ driver \ and \ accessories \ not \ incl. \ (see \ pages \ 106-111)$	voltage	source	type	watt	lumen	K	CRI	en. class	driver/transformer	dimming
MR70 / H 70 cm / metal stem / transparent glass / grey-transparent cable 210 cm										
MR70A / H 70 cm / metal stem / amber glass / grey-transparent cable 210 cm										
MR70GR / H 70 cm / metal stem / green glass / grey-transparent cable 210 cm										
MR100 / H 100 cm / metal stem / transparent glass / grey-transparent cable 170 cm										
MR100A / H 100 cm / metal stem / amber glass / grey-transparent cable 170 cm	-	extra-low-voltage 12V DC LED bulb	G4 bulb (IP65 lampholder)*	1x1,5W	150	2700	85	A+	not included available on request	-
MR100GR / H 100 cm / metal stem / green glass / grey-transparent cable 170 cm										
MR130 / H 130 cm / metal stem / transparent glass / grey-transparent cable 150 cm										
MR130A / H 130 cm / metal stem / amber glass / grey-transparent cable 150 cm										
MR130GR / H 130 cm / metal stem / green glass / grey-transparent cable 150 cm										



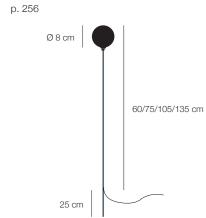
Sypha (outdoor)

[Finishes] // Stems - the stems of the Sypha collection are made of brass (Syphaduepassi) or black coloured iron (Syphasera and Syphasfera). On request we can supply solutions suitable for immersion into water.

[Note] // The lumen value refers to the rated lumen output of the light source; for the lamp's output please refer to our bim files (see website). / (*) IP specifics: lampholder IP65 (not protected against immersion); wires and connectors IP68; drivers IP67; IP average rate of the lamp 44.

65/80/110/140 cm

Syphasera / standing lamp / driver and accessories not incl. (see pages 106-111)	voltage	source	type	watt	lumen	K	CRI	en. class	driver/transformer	dimming
SYS65 / H 65 cm / black stem / brass details / opaline glass / grey-transparent cable 255 cm										
SYS80 / H 80 cm / black stem / brass details / opaline glass / grey-transparent cable 240 cm		extra-low-voltage	G4 bulb	1x1.5W	150	2700	85	Δ.	not included	
SYS110 / H 110 cm / black stem / brass details / opaline glass / grey-transparent cable 210 cm	-	12V DC LED bulb	(IP65 lampholder)*	181,500	150	2700	85	A+	available on request	-
SYS140 / H 140 cm / black stem / brass details / opaline glass / grey-transparent cable 180 cm										



Syphasfera / standing lamp / driver and accessories not incl. (see pages 106-111)	voltage	source	type	watt	lumen	K	CRI	en. class	driver/transformer	dimming		
SYF60 / H 60 cm / black stem / brass details / transparent glass / grey-transparent cable 255 cm												
SYF60I / H 60 cm / black stem / brass details / irreg. transp. glass / grey-transparent cable 255 cm												
SYF75 / H 75 cm / black stem / brass details / transparent glass / grey-transparent cable 240 cm												
SYF75I / H 75 cm / black stem / brass details / irreg. transp. glass / grey-transparent cable 240 cm	_		G4 bulb	1x1,5W	150	2700	85	A+	not included available on request	-		
SYF105 / H 105 cm / black stem / brass details / transparent glass / grey-transparent cable 210 cm			(IP65 lampholder)*					AT				
SYF105I / H 105 cm / black stem / brass details / irreg. transp. glass / grey-transparent cable 210 cm												
SYF135 / H 135 cm / black stem / brass details / transparent glass / grey-transparent cable 180 cm												
SYF135I / H 135 cm / black stem / brass details / irreg. transp. glass / grey-transparent cable 180 cm												



Syphaduepassi / standing lamp / driver and accessories not incl. (see pages 106-111)	voltage	source	type	watt	lumen	K	CRI	en. class	driver/transformer	dimming
SYD45 / H 45 cm / brass stem and details / grey-transparent cable 225 cm		extra-low-voltage	G4 bulb	1v1 EW	150	2700	95	Δ.	not included	
SYD75 / H 75 cm / brass stem and details / grey-transparent cable 195 cm	-	12V DC LED bulb	(IP65 lampholder)*	1X1,500	150	2700	65	A+	available on request	-





Fil de Fer (outdoor)

[Finishes] // Rough iron (untreated metal) is chosen by the designer specifically because of its uniqueness and its natural ageing property. The appearance of any uneven rust patches does not constitute a defect, since it is a typical sign of the ageing process, which might be considerably accelerated in conditions of high humidity or direct exposure to outdoor weathering.

[Cables] // (s) suspension cable. / (el) electrical cable.

[Note] // The lumen value refers to the rated lumen output of the light source; for the lamp's output please refer to our bim files (see website). / (*) The drivers for the dimmable version of our outdoor products are larger than their not-dimmable standards. They are available on request with custom sized bases and boxes (see our website for further references). / (**) IP specifics: lampholder IP65 (not protected against immersion); wires and connectors IP68; drivers IP67; IP average rate of the lamp 44.

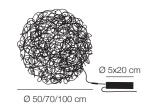
p. 263



Fil de Fer / outdoor pendant lamp	voltage	source	type	watt	lumen	K	CRI	en. class	driver/transformer	dimmer
F5SIPL / Ø 50 cm / aluminium / steel cables / metal braided cable / chrome base				8x1,5W 12W	1200					
F7SIPL / Ø 70 cm / aluminium / steel cables ^(s) / metal braided cable ^(e) / chrome base	110V or 240V	extra-low-voltage 12V DC LED bulb	G4 bulbs (IP65 lampholder)**	16x1,5W 24W	2400	2700	85	A+	electronic 12V DC IP67	NO* (available on request)
F10SIPL / Ø 100 cm / aluminium / steel cables ^(s) / metal braided cable ^(e) / chrome base				20x1,5W 30W	3000	1				requesti

weight: Ø 50 8,5 kg / Ø 70 13 kg / Ø 100 18 kg

p. 264



Fil de Fer F / outdoor floor lamp	voltage	source	type	watt	lumen	K	CRI	en. class	driver/transformer	dimmer
F5IPL / Ø 50 cm / aluminium / metal braided cable / black box and plug cable				8x1,5W 12W	1200					
F7IPL / Ø 70 cm / aluminium / metal braided cable / black box and plug cable	220-240V (110V available on	extra-low-voltage 12V DC LED bulb	G4 bulbs (IP65 lampholder)**	16x1,5W 24W	2400	2700	85	A+	electronic 12V DC IP67	NO* (av. on request)
F10IPL / Ø 100 cm / aluminium / metal braided cable / black box and plug cable	request)			20x1,5W 30W	3000					

cable 12V 450 cm / cable 230V (EU or CH) 200 cm

p. 269



Uomo della Luce XXL / outdoor standing lamp	voltage	source	type	watt	lumen	К	CRI	en. class	driver/transformer	dimmer
UIPL / rough iron structure / aluminium sphere / black cable, box and plug cable	220-240V (110V av. on request)	extra-low-voltage 12V DC LED bulb	G4 bulbs (IP65 lampholder)**	20x1,5W 30W	3000	2700	85	A+	electronic 12V DC IP67	NO* (av. on request)

cable 12V 350 cm / cable 230V (EU or CH) 200 cm



Other Smiths

[Finishes] // Brass (an alloy of copper and zinc) is a very elegant finish, yellow-gold in colour, with an excellent corrosion resistance. We use it untreated, therefore it may oxidise with time. Regular cleaning helps preserving its original appearance and slow down the ageing process, which might be anyway accelerated by the weather, frequent handling or conditions of high humidity.

[Note] // The lumen value refers to the rated lumen output of the light source; for the lamp's output please refer to our bim files (see website).

p. 275



Alchemie T / table lamp	voltage	source	type	watt	lumen	К	CRI	en. class	driver/transformer	dimmer
AHT / brass disc / alabaster diffuser / Medea limestone base	110-240V	constant voltage 24V LED	low voltage LED strip	12W	1300	3000	>95	A++	constant voltage plug driver	NO on/off switch incl.

TECHNICAL INFORMATION



MAINS VOLTAGE LED

The LED modules and COB LED we supply in the Lederam and Medousê collection can be connected directly to the mains voltage because they do not require any driver (other than the one already mounted on the module).

Compared to traditional light sources, mains voltage LED modules are more sensitive to any interference in the electricity mains, including voltage fluctuation and harmonic distortion, because they have a faster response to changes in voltage.

This means that consequently to this variations occasional flickering or functioning anomaly may occur, but since not depending on the product, they cannot be considered a flaw or defect.

Further than by problems on the line voltage, fluctuations and harmonics may be produced by variable power loads, as those caused by many types of motors and electronic devices. In case of anomalies we suggest to check the electrical system to apply protective modules reducing overvoltage at the connection terminals of electronic components. By means of this modules / filters, any residual voltage is then reduced to an appropriate protective level in relation to the discharge current.

Dimming

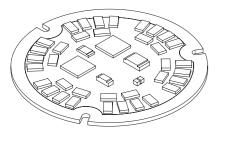
Mains voltage LED modules and COB LED are dimmable using IGBT (trailing edge) dimmers designed specifically for LED sources. Their dimming is extremely delicate: incompatible dimmers may cause irreparable damage to the LED.

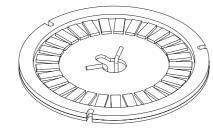
Some dimmers on the market have a NO button (Normally Open button) or they are specific connector socket-mounted or recessed. They are generally inserted into junction boxes; their limited thickness facilitates the installer's task and makes the dimmer fit for installation even in shallow boxes.

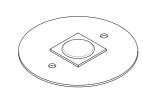
Dimmers with an integrated radio dimmer for both manual (NO button) and wireless control are also available.

It is important to note that during adjustment (for instance with a cord dimmer) the dimming appears less precise, with some flickering. Furthermore some types of dimmer, even if they have been recommended by the manufacturers themselves, have visible flickering (almost essentially down to a minimum) depending on the mains and on the type of interference present. The problem can be solved by increasing the minimum value setting of the potentiometer on the dimmer.

LED module LED module (Medousê) COB LED



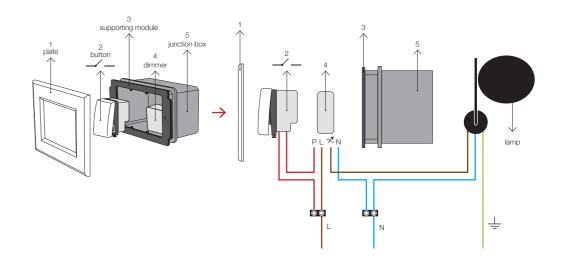




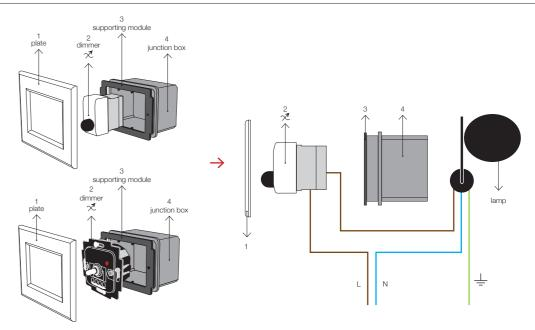
17W 28W 17W 29W 15W 30W



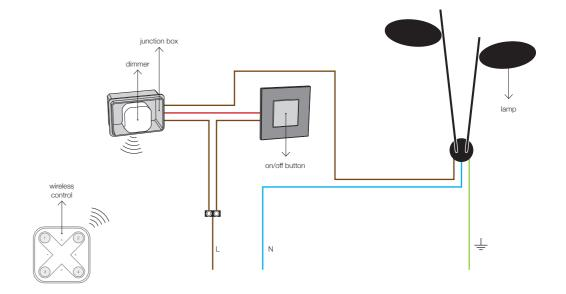
NO (Normally Open) Button




Socket-mounted or recessed



Wireless







LEDERAM: COLOUR COMBINATIONS AND DETAILS



M + 04/00/00N04 / 04F0 / 0400		sha	ade		dia	
Lederam Manta S1/S2/CWS1 / C150 / C180	code	external	internal	rods	discs	base
	3	black	gold	black	gold	black
external shade	4	black	copper	black	copper	black
	5	white	white	gold	white	white
rod	6	white	gold	satin	white	white
internal shade	8	white	white	satin	white	white
disc 🗸	10*	white	white	white	white	white

Lede	base	rods	discs	code	Lederam C1 / C2 / C3 / WB1 / W2
	black	satin	black	2	base
base	black	black	gold	3	rod
L	black	black	copper	4	
	white	gold	white	5	
	white	satin	white	6	disc

white

* Finish not available for model Lederam Manta S2

		dis	c 1	dis	c 2	
Lederam W	code	external	internal	internal	external	base
	1	black	copper	copper	black	blac
disc 2	2	black	gold	gold	black	blac
base disc 1	3	gold	gold	gold	white	whit
	4	copper	copper	copper	white	whit
C	5	white	gold	gold	white	whit
	6	white	copper	copper	white	whit

		dis	SC		
Lederam W1	code	external	internal	joint	base
\	1	black	black	nickel	black
disc	3	gold	black	nickel	black
base	4	copper	black	nickel	black
	6	white	white	nickel	white

Lederam WF	code	disc		base	
Lederalli WF	code	external	external	base	
	1	black	black	black	
base	3	gold	white	white	
disc	4	copper	white	white	
	6	white	white	white	

Lederam F0 / F1 / F2 / F3 / T1	code	discs	rods	base	cable	dimmer
disc	2	black	satin	black	black	black
la constant of the constant of	3	gold	black	black	black	black
base rod	4	copper	black	black	black	black
cable	5	white	gold	white	white	white
dimmer	6	white	satin	white	white	white
	12*	brass	black	black	black	black

^{*} Finish available for model Lederam F0 only



CHANDELIER

GOLD MOON	JACKIE O	POSTKRISI	SWEET LIGHT
Gold Moon Chandelier is supplied with single pendants with black wires, irregular black/gold shade dia. 20 cm ca. and copper curl directing the beam of light upwards to the shade. Each shade is handmade, therefore the dimensions can slightly change from pendant to pendant.	Jackie O Chandelier is supplied with single pendant with blue cable and nickel curl with lens, to define the beam of light of each pendant.	PostKrisi Chandelier is supplied with natural fibreglass spheres with a diameter of 14 or 20 cm. On request it is also available with spheres in different colours or lined with gold/silver/copper coloured leaf.	Sweet Light Chandelier is supplied with aluminium spheres with a diameter of 10 cm. On request it is also available with brass or silver coloured spheres.
NB the minimum amount of Gold Moon per Chandelier is 20 pendants.			

Bases

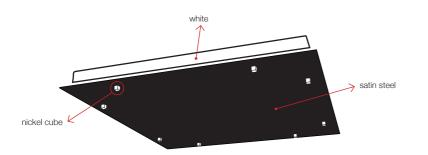
The Chandeliers are supplied with satin steel bases in different dimensions.



The bases of the Chandeliers are modular and very easy to install.

The satin finish steel plates are anchored to the white painted metal frame by means of suspension chains that facilitate both installation and maintenance.

They are then secured in place with square head screws; the nickel cube that covers the screw remains exposed (see drawing). The steel plate is available on request white painted.





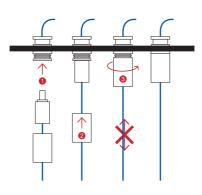
GOLD MOON JACKIE O POSTKRISI SWEET LIGHT

Standard Jack Mounting (NOT ADJUSTABLE HEIGHT)

Each pendant is mounted onto the base by means of a connection jack that fits in and locks in place in a simple motion. The base can therefore be shipped separately from the pendants, facilitating both the shipping and installation itself.

STANDARD

The standard maximum height of the codified Jackie O Chandeliers is 120 cm (obtained from H of base 5 cm + max pendant height of 115 cm). Starting from the maximum height, the cable lengths descend 7 times by about 5 cm.



ON REQUEST

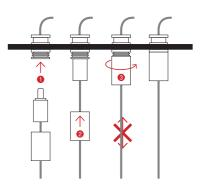
By choosing the maximum cable length (up to max 300 cm – dimensions rounded up to the nearest 5 cm) and downsizing while retaining the proportions of the standard codes, a custom made composition can be produced.

Any further customisation entails a bespoke design requiring a quotation (customized production).

NB Each capillary is manually bent. A tolerance of about 1 to 2 cm on the given cables lengths must be considered as acceptable

STANDARD

The standard maximum heights of the codified PostKrisi and Sweet Light Chandeliers are 180/300/400 cm (obtained from H of base 5 cm + max pendant height of 175/295/395 cm).



ON REQUEST

By choosing the maximum cable length (up to max 300 cm – dimensions rounded up to the nearest 5 cm) and downsizing while retaining the proportions of the standard codes, a custom made composition can be produced.

Any further customisation entails a bespoke design requiring a quotation (customized production).

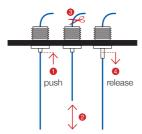
On Request (ADJUSTABLE HEIGHT)

TENSIONER

The version with a tensioner is available in those cases where the length of the cable requires adjustment during installation.

The tensioner is supplied disassembled.

Once you have placed the cable at the desired height, it must be cut and reconnected to the inside of the base (this operation helps preventing voltage drops and tangled cables inside the base).

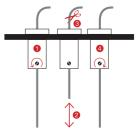


CABLE LOCKING

The version with cable locking is available in those cases where the length of the cable requires adjustment during installation or in case of custom chandelier with bigger PostKrisi spheres (dia. 40 or 60 cm).

The cable locking is supplied disassembled.

Once you have placed the cable at the desired height, it must be cut and reconnected to the inside of the base (this operation helps preventing voltage drops and tangled ables inside the base).



109

Custom

On request we can supply customized designs with different base dimensions, a different number of pendants or with a tensioner instead of a jack connection.

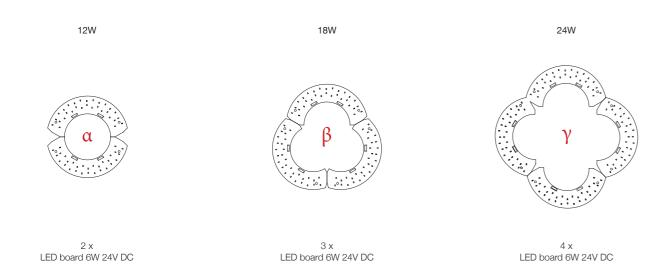
The PostKrisi and Sweet Light pendants are interchangeable on the bases, therefore we can also supply mixed Chandeliers.

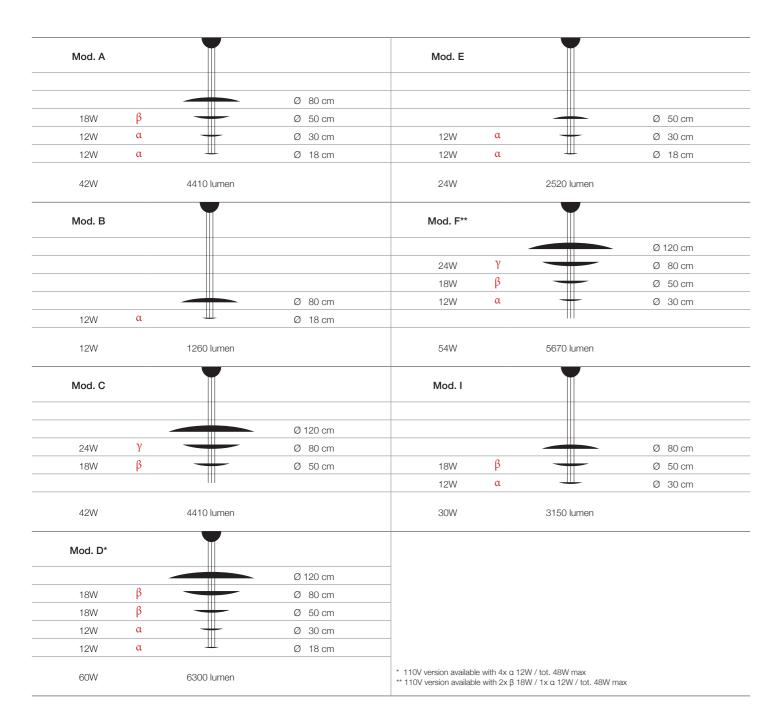
108

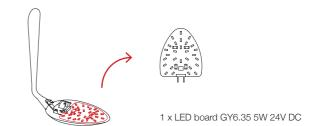
Ø 40 cm / Ø 78 cm

MACCHINA DELLA LUCE LED BOARDS

STCHU-MOON LED BOARDS







4. FW / 500 km	C		Stchu-Moon 05	
1x 5W / 500 lumen		C	Stchu-Moon 01	Ø 40 cm
			Stchu-Moon 01	Ø 60 cm
2x 5W / 1000 lumen	/ 1000 lumen		Stchu-Moon 09	
			Stchu-Moon 02	Ø 40/60 cm
4x 5W / 2000 lumen			Stchu-Moon 02	Ø 80/100 cm
6x 5W / 3000 lumen	Зх		Stchu-Moon 02 Chandelier	



OUTDOOR: GEL BOX SYSTEM



OUTDOOR: QUICK CONNECTORS SYSTEM

	MB1	Mini gel box IP68
		5,3x3,9x2,4 cm
		(max 2 connections - connectors included)
	MB2	Mini gel box IP68
		5,2x5,3x2,9 cm
		(max 6 connections - connectors included)
	KP1	Extension cord kit
		5 mt
		with mini gel box IP68 for single connection
		(max 1 lamp)
	ED6	Driver 10W 12V DC 220-240V IP67
Y		7x3,7x2,3 cm / cables 45 cm ca.
		not dimmable
		(max 6 lamps)
	ED7	Driver 30W 12V DC 220-240V IP67
Y		11x3,7x2,3 cm / cable 12V 45 cm ca. / plug cable 200 cm
		not dimmable
		(max 20 lamps)
	ED7D	Driver 30W 12V DC 220-240V IP67
Y o		8x8x3 cm / cables 12V 45 cm ca. / plug cable 200 cm
		Triac dimmable
		(max 20 lamps)

	ED6CR	Driver 10W 12V DC 220-240V IP67
230V 230V		230V and 12V connectors included
		3,7x2,3x7 cm - cables 45 cm ca.
OUT 12V		not dimmable
-		(max 6 lamps)
	CRM	Quick IP68 multiple connector / 1 IN & 5 OUT 12V
		(max 5 connections)
TM		
	CRS	Quick IP68 IN single connector
	KP2	Extension cord kit with quick IP68 connectors CRS
		5 mt
000 00T IN		(max 1 lamp)
301		
	FKIPL	Kit box driver
	FKIPL	Kit box driver Ø 5x20 cm / cable 12V 45 cm / plug cable 200 cm
	FKIPL	
	FKIPL	Ø 5x20 cm / cable 12V 45 cm / plug cable 200 cm
	FKIPL	Ø 5x20 cm / cable 12V 45 cm / plug cable 200 cm not dimmable (driver ED7)
	FKIPLD	Ø 5x20 cm / cable 12V 45 cm / plug cable 200 cm not dimmable (driver ED7)
		Ø 5x20 cm / cable 12V 45 cm / plug cable 200 cm not dimmable (driver ED7) standard
		Ø 5x20 cm / cable 12V 45 cm / plug cable 200 cm not dimmable (driver ED7) standard Kit box driver
		Ø 5x20 cm / cable 12V 45 cm / plug cable 200 cm not dimmable (driver ED7) standard Kit box driver 16x10x4 cm / cable 12V 45 cm / plug cable 200 cm
		0 5x20 cm / cable 12V 45 cm / plug cable 200 cm not dimmable (driver ED7) standard Kit box driver 16x10x4 cm / cable 12V 45 cm / plug cable 200 cm Triac dimmable (driver ED7D)



OUTDOOR ACCESSORIES

	MSMP	Supporting modular plate
A		for More (MR70/MR100/MR130)
		32x32x32 cm
		(max 4 lamps)
	MPT	Peg
1		for More (MR70/MR100/MR130)
		25 cm
J		
	NSW	Supporting plate
		for Medousê F
		31x31 cm ca.
	MDCV	Plug cable 230V standard EU (CH available on request)
		for Medousê F
		350 cm

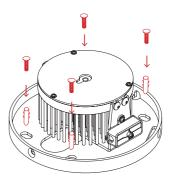


MEDOUSÉ INSTALLATION SUGGESTIONS

WARNING

For stability reasons the lamp must be fastened to a solid surface such as a well or basement; in alternative it can be mounted on the modular supporting plate (ref. L / code MSM) available on request. Before installing the lamp, please check the levelling of the soil and make sure that it can support the weight of the fitting.

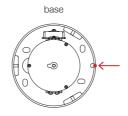
(Medousê weight Ø 30 cm 15 kg / Ø 50 cm 31 kg)

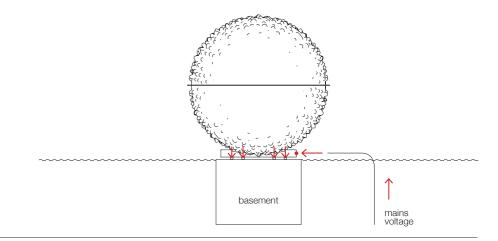


lamp base with holes for the fastening (plugs not included)

Example 1

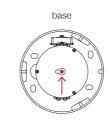
with basement and supply cable from the side

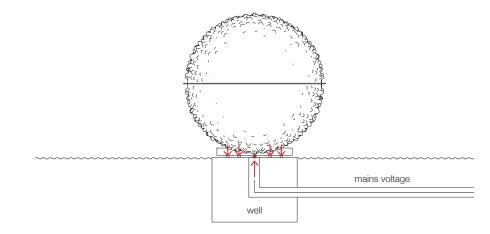




Example 2

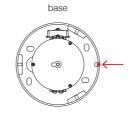
with well and supply cable from underneath

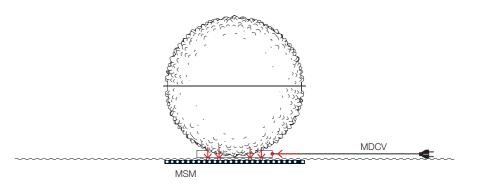




Example 3

with supporting plate 1x code MSM with plug cable 230V 1x code MDCV



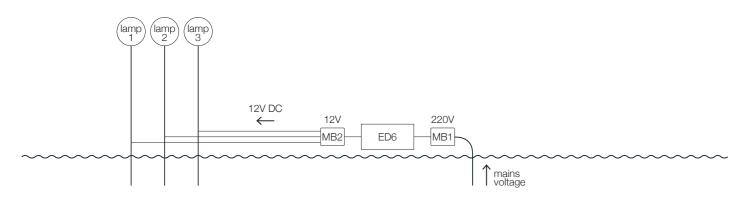




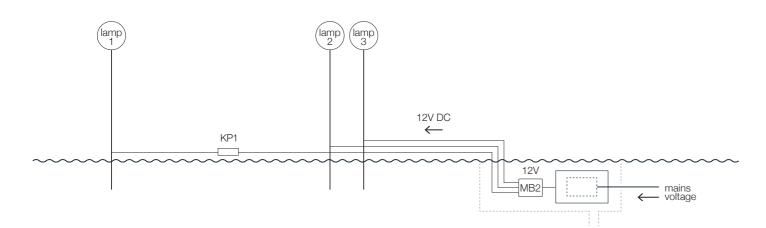
13

Installation suggestions for Outdoor / \mbox{GEL} BOX system

1	Connection type	For models	Power supply	Access. applied
	GEL BOX system (without well)	Syphasera/Syphasfera/Syphaduepassi/More	code ED6	1x code ED6
				1x code MB1
				1x code MB2



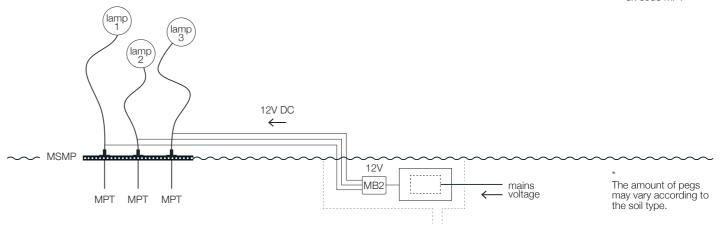
2	Connection type	For models	Power supply	Access. applied
GEL BOX system (with well)		Syphasera/Syphasfera/Syphaduepassi/More	provided by client	1x code MB2
				1x code KP1



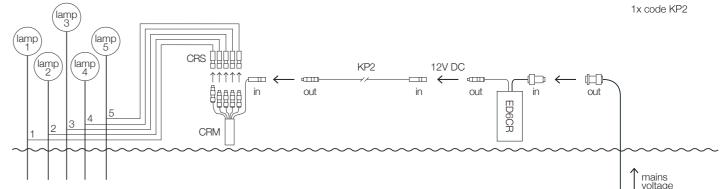
3	Connection type	For models	Power supply	Access. applied
	GEL BOX system (without well)	More (MR70/MR100/MR130)	code ED6	1x code ED6
				1x code MB1
				1x code MB2
	(lamp)			1x code MSMP
	(lamp)			3x code MPT*
~~~	(lamp) 2	2V DC	~~~~~~	~~~~~
	IVIOIVII		^	*
	I I I MPT MPT MPT		mains voltage	The amount of pegs may vary according to

## $In stallation \ suggestions \ for \ Outdoor \ / \ \mathsf{GEL} \ \mathsf{BOX} \ \mathsf{system} \ \mathsf{and} \ \mathsf{QUICK} \ \mathsf{CONNECTORS} \ \mathsf{system}$

4	Connection type	For models	Power supply	Access. applied
	GEL BOX system (with well)	More (MR70/MR100/MR130)	provided by client	1x code MB2
				1x code MSPT
				3x code MPT



5	Connection type	For models	Power supply	Access. applied
	QUICK CONNECTORS system	Syphasera/Syphasfera/Syphaduepassi/More	code ED6CR	1x code ED6CR
				1x code CRM
				5x code CRS



	6	Connection type	For models	Power supply	Access. applied
		QUICK CONNECTORS system	Syphasera/Syphasfera/Syphaduepassi/More	code ED7CR	1x code ED7CR*
					2x code CRM
	_	_			9x code CRS
(1	lamp 2 amp 1 lan 3	lamp (amp) 4 (amp) 6 (	CRM CRM		*without plug cable, with mains voltage connectors
					mains voltage

The amount of pegs may vary according to the soil type.

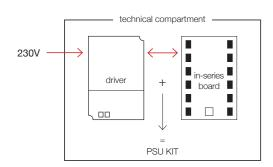


## **PSU (POWER SUPPLY UNIT) KITS**



Diagram 1 - IGBT - TRIAC

## **DIMMING WIRING DIAGRAMS**



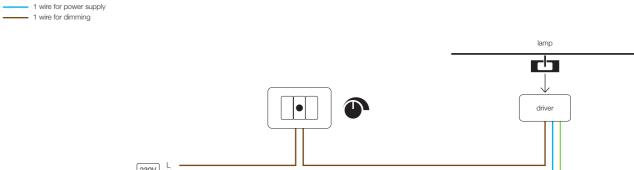
By means of the PSU kit, multiple LED lamps can be controlled simultaneously through an in-series board connected to a driver.

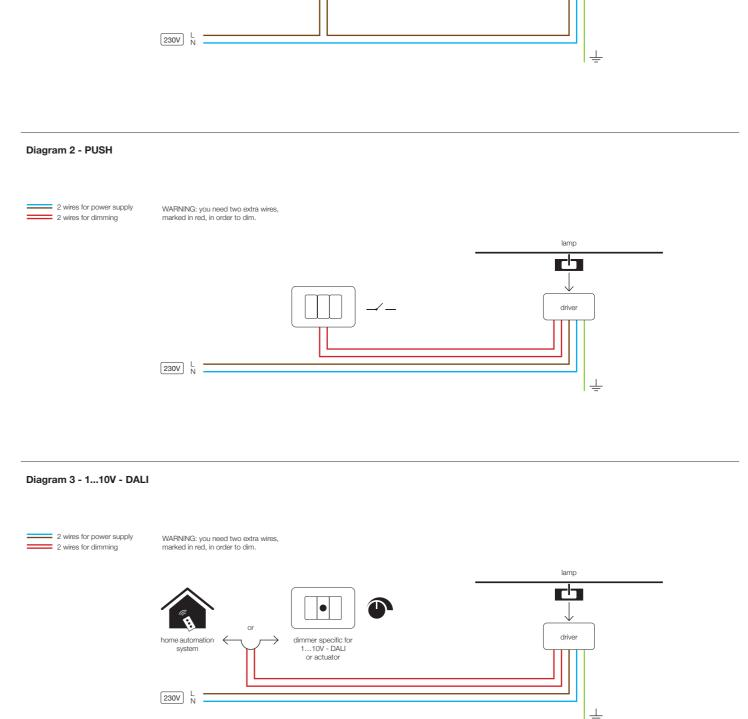
In the event of a failure of even a single LED, the board allows the other lamps to continue working properly.

It is advisable to install the kit in a technical compartment accessible for inspection at a maximum distance of about 5 meters from the point of installation of the jacks or tensioners, in order to avoid voltage drops.

The technical compartment must be located in an easily accessible place and large enough to accommodate both the wired in-series board and the power supply.

DRIVERS			PSU KITS		
ED0	rated voltage	220-240V / 50-60 Hz	Kows	6W driver kit	
	rated output	6W 350 mA / max 6x1W LED		not dimmable	
	dimmable	NO		max 5x1W lamps	
	dimensions	6 x 3,5 x 2 cm			
ED1	rated voltage	220-240V / 50-60 Hz	K1WS	6W driver kit	
	rated output	6W 350 mA / max 6x1W LED		110V-PUSH dimmable	
	dimmable	YES / 110V or push		max 5x1W lamps	
	dimensions	6 x 5 x 2 cm			
ED4	rated voltage	110-240V / 50-60 Hz	K6WS	39W driver kit	
	rated output	39W 350 mA 220/240V		110V-PUSH-DALI dimmable	
	dimmable	YES / 110V, push or DALI		max 21x1W lamps	
	dimensions	12,5 x 8 x 2,5 cm			
ALI0087	rated voltage	220-240V / 50-60 Hz	K7WS	24,5W driver kit	
	rated output	min. 15/max 24,5W 350 mA 220/240V		Triac/IGBT dimmable	
	dimmable	YES / Triac/IGBT		min. 15 / max 20x1W lamps	
	dimensions	16,5 x 4,5 x 4 cm			





Catellani & Smith Srl

Offices
via Cimitero 1/A
I-24020 Villa di Serio BG
T. +39 035 656088
info@catellanismith.com

Show-room
T. +39 035 210193
show-room@catellanismith.com





